## Technical data sheet Light curtain receiver Part no.: 50119138 CML730i-R05-720.R/L-M12





### **Technical data**

# Leuze

#### **Basic data** Series 730 **Operating principle** Throughbeam principle Device type Receiver Contains Accessories for the use of the BT-2R1 Application Detection of transparent objects Object measurement **Special version** Special version Crossed-beam scanning Diagonal-beam scanning Parallel-beam scanning **Optical data** Operating range 0.1 ... 4.5 m **Operating range** Guaranteed operating range Operating range, transparent media 0.1 ... 1.75 m **Operating range limit** 0.1 ... 6 m Operating range limit Typical operating range Measurement field length 720 mm Number of beams 144 Piece(s) Beam spacing 5 mm **Measurement data** Minimum object diameter 10 mm **Electrical data** Protective circuit Polarity reversal protection Short circuit protected Transient protection Performance data Supply voltage U<sub>B</sub> 18 ... 30 V, DC 0 ... 15 %, From U<sub>B</sub> **Residual ripple** 0 ... 215 mA, The specified values refer **Open-circuit current** to the entire package consisting of transmitter and receiver. Inputs/outputs selectable Output current, max. 100 mA Input resistance 6,000 Ω Number of inputs/outputs selectable 4 Piece(s) Туре Inputs/outputs selectable Voltage type, outputs DC Switching voltage, outputs Typ. U<sub>B</sub> / 0 V Voltage type, inputs DC Switching voltage, inputs high: ≥6V low: $\leq 4 \text{ V}$ Input/output 1 Activation/disable delay 0 ... 1 ms Time behavior Readiness delay 450 ms Cycle time 1.59 ms Response time per beam 10 µs Interface

Туре
------

IO-Link

IO-Link	00140
COM mode	COM2
Min. cycle time	COM2 = 2.3 ms
Specification	
	V1.1
ervice interface	
уре	IO-Link
IO-Link	
Function	Configuration via software
	Service
connection	
umber of connections	2 Piece(s)
lug outlet	Rear side
lug outlet	Real Side
Connection 1	
Function	Configuration interface
	Signal IN
	Signal OUT
	Voltage supply
Type of connection	Connector
Thread size	M12
Туре	Male
Material	Metal
No. of pins	8 -pin
Encoding	A-coded
Connection 2	
Function	Connection to transmitter
Type of connection	Connector
Thread size	M12
Туре	Female
Material	Metal
No. of pins	5 -pin
Encoding	A-coded
lechanical data	
	Outin
esign Iimension (W x H x L)	Cubic 29 mm x 35.4 mm x 743 mm
lousing material	Metal
letal housing	Aluminum
ens cover material	Plastic
let weight	1,000 g
lousing color	Silver
ype of fastening	Groove mounting
5	Via optional mounting device
peration and display	
ype of display	LED
	OLED display
lumber of LEDs	2 Piece(s)
ype of configuration	Software
perational controls	Teach-in Membrane keyboard
	Memorane Reybuard
nvironmental data	
	-30 60 °C
mbient temperature, operation	-30 00 C

### **Technical data**

#### Certifications

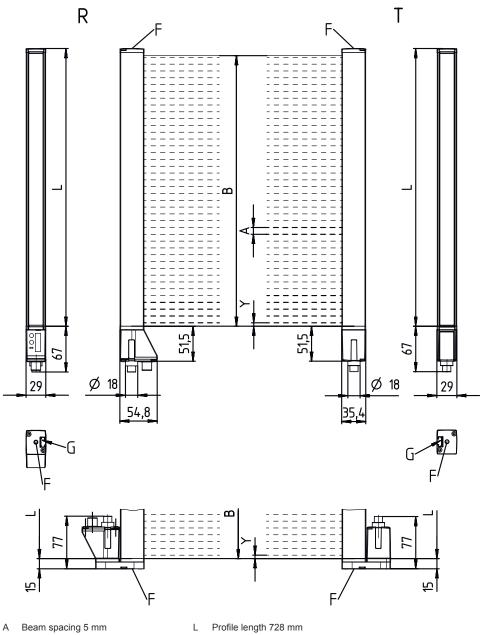
#### Classification

Customs tariff number	90314990
ECLASS 5.1.4	27270910
ECLASS 8.0	27270910
ECLASS 9.0	27270910
ECLASS 10.0	27270910
ECLASS 11.0	27270910
ECLASS 12.0	27270910
ECLASS 13.0	27270910
ECLASS 14.0	27270910
ECLASS 15.0	27270910
ETIM 5.0	EC002549
ETIM 6.0	EC002549
ETIM 7.0	EC002549
ETIM 8.0	EC002549
ETIM 9.0	EC002549
ETIM 10.0	EC002549



### **Dimensioned drawings**

All dimensions in millimeters



В Measurement field length 720 mm

Fastening groove

M6 thread

F

G

Transmitter Т

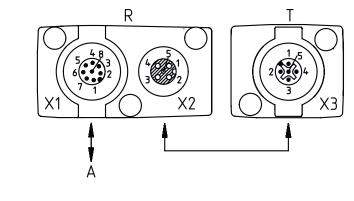
- R Receiver 2.5 mm
- Υ

We reserve the right to make technical Leuze electronic GmbH + Co. KG info@leuze.com • www.leuze.com changes The Sensor People In der Braike 1, D-73277 Owen/Germany Phone: +49 7021 573-0 • Fax: +49 7021 573-199 eng • 2025-04-07



### **Dimensioned drawings**





A PWR / SW IN / OUT

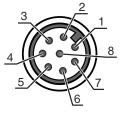
### **Electrical connection**

**Connection 1** 

Function	Configuration interface
	Signal IN
	Signal OUT
	Voltage supply
Type of connection	Connector
Thread size	M12
Туре	Male
Material	Metal
No. of pins	8 -pin
Encoding	A-coded

#### Pin Pin assignment

1 V+   2 IO1   3 GND   4 IO-Link   5 IO2   6 IO3   7 IO4		
3   GND     4   IO-Link     5   IO2     6   IO3	1	V+
4   IO-Link     5   IO2     6   IO3	2	IO1
5 IO2 6 IO3	3	GND
6 IO3	4	IO-Link
	5	IO2
7 104	6	IO3
1 104	7	IO4
8 GND	8	GND



#### **Connection 2**

Function	Connection to transmitter
Type of connection	Connector
Thread size	M12
Туре	Female
Material	Metal
No. of pins	5 -pin
Encoding	A-coded

#### Pin Pin assignment

1	FE/SHIELD
2	V+
3	GND
4	RS 485 Tx+
5	RS 485 Tx-



### **Operation and display**

LED	Display	Meaning
1	Green, continuous light	Operational readiness
	Green, flashing	Teach / error
2	Yellow, continuous light	Light path free, with function reserve
	Yellow, flashing	No function reserve
	Off	Object detected

#### Suitable transmitters

 Part no.	Designation	Article	Description
50118920	CML730i-T05-720.R- M12	Light curtain transmitter	Operating range: 0.1 4 m Connection: Connector, M12, Rear side, 5 -pin

#### Part number code

Part designation: CML7XXi-YZZ-AAAA.BCCCDDD-EEEFFF

CML	Operating principle Measuring light curtain	
7XXi	Series     720i: 720i series     730i: 730i series	
Y	Device type T: transmitter R: receiver	
ZZ	Beam spacing 05: 5 mm 10: 10 mm 20: 20 mm 40: 40 mm	
AAAA	Measurement field length [mm], dependent on beam spacing	
В	Equipment A: Axial connector outlet R: Rear connector outlet	
CCC	Interface L: IO-Link /CN: CANopen /PB: PROFIBUS /PN: PROFINET /CV: Analog current and voltage output /D3: RS 485 Modbus	
DDD	Special equipment -PS: Power Setting	
EEE	Electrical connection M12: M12 connector	
FFF	-EX: Explosion protection	
Note		
A list wi	th all available device types can be found on the Leuze website at www.leuze.com.	

Leuze


#### Notes

#### Observe intended use!

This product is not a safety sensor and is not intended as personnel protection.

b The product may only be put into operation by competent persons.

 $\ensuremath{^{\ensuremath{\Downarrow}}}$  Only use the product in accordance with its intended use.



Ser UL applications	, use is only permitted in Class 2 circuits in accordance with the NEC (National Electric Code).

These proximity switches shall be used with UL Listed Cable assemblies rated 30V, 0.5A min, in the field installation, or equivalent (categories: CYJV/ CYJV7 or PVVA/PVVA7)

#### Accessories

#### Connection technology - Connection unit

	Part no.	Designation	Article	Description
C. LEATING	50144900	MD 798i-11-82/L5- 2222	IO-Link master	Type: IO-Link master Current consumption, max.: 11,000 mA Switching outputs for each sensor connection: 1 Piece(s) Switching output: Transistor, PNP Interface: IO-Link, Automatic protocol detection, EtherNet IP, Modbus TCP, PROFINET Connections: 12 Piece(s) Sensor connections: 8 Piece(s) Connections for voltage supply: 2 Piece(s) Interface connections: 2 Piece(s) Degree of protection: IP 67, IP 65, IP 69K

### Connection technology - Connection cables

	Part no.	Designation	Article	Description
	50135128	KD S-M12-8A-P1-050	Connection cable	Connection 1: Connector, M12, Axial, Female, A-coded, 8 -pin Connector, LED: No Connection 2: Open end
				Shielded: Yes Cable length: 5.000 mm Sheathing material: PUR

#### Connection technology - Interconnection cables

	Part no.	Designation	Article	Description
	50129781	KDS DN-M12-5A- M12-5A-P3-050	Interconnection cable	Suitable for interface: DeviceNet, CANopen Connection 1: Connector, M12, Axial, Female, A-coded, 5 -pin Connection 2: Connector, M12, Axial, Male, A-coded, 5 -pin Shielded: Yes Cable length: 5,000 mm Sheathing material: PUR

Leuze

**Accessories** 

# Leuze

## Mounting technology - Mounting brackets

 Part no.	Designation	Article	Description
50142900	BT 700M.5-2SET	Mounting device set	Design of mounting device: Bracket mounting Fastening, at system: Through-hole mounting, T slotted hole Mounting bracket, at device: Screw type, Sliding block Type of mounting device: Rigid Material: Steel

### Mounting technology - Swivel mounts

	Part no.	Designation	Article	Description
ęę.	429029	BT-2RG	Mounting bracket set	Fastening, at system: Through-hole mounting Mounting bracket, at device: Clampable Type of mounting device: Turning, 360° Material: Metal, Plastic

### Configuration devices

 Part no.	Designation	Article	Description
50121098	SET MD12-US2-IL1.1 + Zub.	Diagnostics set	Interface: USB Connections: 2 Piece(s) Degree of protection: IP 20

#### Services

	Part no.	Designation	Article	Description
y; U	S981001	CS10-S-110	Start-up support	Details: Performed at location of customer's choosing, duration: max. 10 hours. Conditions: Devices and connection cables are already mounted, price not including travel costs and, if applicable, accommodation expenses.
	S981005	CS10-T-110	Product training	Details: Location and content to be agreed upon, duration: max. 10 hours. Conditions: Price not including travel costs and, if applicable, accommodation expenses.

	Note
6	S A list with all available accessories can be found on the Leuze website in the Download tab of the article detailed page.