

Technical data sheet Optical data transmission

Part no.: 50134417 DDLS 548i 120.3



 Leuze electronic GmbH + Co. KG
 info@leuze.com • www.leuze.com
 changes

 The Sensor People
 In der Braike 1, D-73277 Owen/Germany
 Phone: +49 7021 573-0 • Fax: +49 7021 573-199
 eng • 2025-04-05

Technical data

Leuze

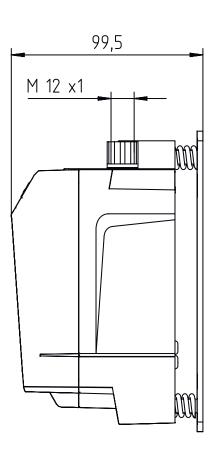
Basic data		
Series	DDLS 500	
Special version		
Special version	Not influenced by reflective surfaces	
	Operation of parallel light axes	
	Remote diagnosis via web server	
Optical data		
Working range	100 120,000 mm	
Light source	Laser	
Transmission frequency	F3	
Opening angle	1 °	
Electrical data		
Performance data		
Supply voltage U _B	18 30 V, DC	
Interface		
Transmission protocol	PROFINET slave network device	
	PROFINET/PROFIsafe	
Туре	PROFINET, PROFIsafe over PROFINET	
PROFINET		
Function	Process	
Conformance class	В	
Switch functionality	None	
Transmission speed	100 Mbit/s	
Connection		
Number of connections	2 Piece(s)	
Connection 1		
Type of connection	Connector	
Designation on device	POWER	
Thread size	M12	
Туре	Male	
No. of pins	5 -pin	
Encoding	A-coded	
Connection 2		
Type of connection	Connector	
	Connector BUS	
Type of connection		
Type of connection Designation on device	BUS	
Type of connection Designation on device Thread size	BUS M12	

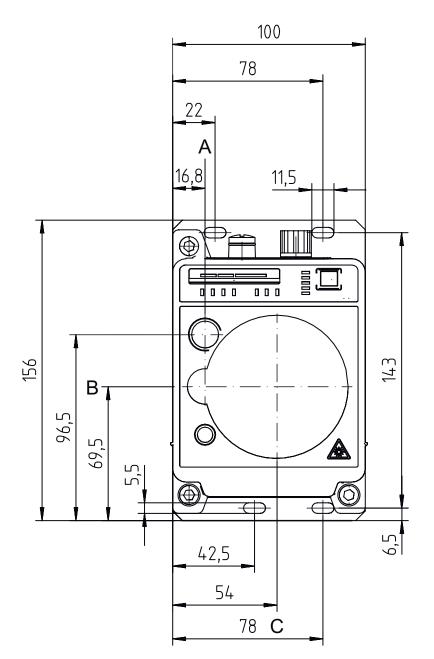
Mechanical data		
Dimension (W x H x L)	100 mm x 156 mm x 99.5 mm	
Housing material	Metal	
Net weight	1,255 g	
Operation and display		
Type of display	Bar graph	
	LED	
Type of configuration	GSDML file	
	Software	
	Via web browser	
Environmental data		
Ambient temperature, operation	-5 50 °C	
Ambient temperature, storage	-35 70 °C	
Certifications		
Degree of protection	IP 65	
Approvals	c UL US	
Test procedure for EMC in accordance	EN 1000-6-4	
with standard	EN 61000-6-2	
Test procedure for noise in accordance with standard	EN 60068-2-64	
Test procedure for oscillation in accordance with standard	EN 60068-2-6	
Test procedure for shock in accordance with standard	EN 60068-2-27	
Classification		
Customs tariff number	84718000	
ECLASS 5.1.4	19039001	
ECLASS 8.0	19179090	
ECLASS 9.0	19179090	
ECLASS 10.0	19170506	
ECLASS 11.0	19170506	
ECLASS 12.0	19170506	
ECLASS 13.0	19170506	
ECLASS 14.0	19170506	
ECLASS 15.0	19170506	
ETIM 5.0	EC000515	
ETIM 6.0	EC000515	
ETIM 7.0	EC000515	
ETIM 8.0	EC000515	
ETIM 9.0	EC000515	
ETIM 10.0	EC000515	

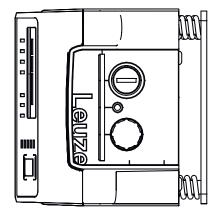
We reserve the right to make technical Leuze electronic GmbH + Co. KG info@leuze.com • www.leuze.com changes The Sensor People In der Braike 1, D-73277 Owen/Germany Phone: +49 7021 573-0 • Fax: +49 7021 573-199 eng • 2025-04-05

Dimensioned drawings

All dimensions in millimeters







- A Middleaxis Transmitter
- B Center axis of transmitter and receiver
- C Center axis of receiver

Leuze

Electrical connection

Connection 1	POWER
Function	Signal IN
	Signal OUT
	Voltage supply
Type of connection	Connector
Thread size	M12
Туре	Male
Material	Metal
No. of pins	5 -pin
Encoding	A-coded

Pin **Pin assignment**

1	VIN	
2	IO1	
3	GND	3
4	IO2	
5	FE/SHIELD	4

Connection 2

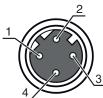
Connection 2	BUS
Function	BUS IN
Type of connection	Connector
Thread size	M12
Туре	Female
Material	Metal
No. of pins	4 -pin
Encoding	D-coded

Pin	Pin assignment
1	TD+
2	RD+
3	TD-
4	RD-

Operation and display

LE	Ð	Display	Meaning
1	AUT	Off	Operating mode not active
		Green, continuous light	Operating mode "Automatic"
2	MAN	Off	Operating mode not active
		Green, continuous light	Operating mode "Manual"
3	ADJ	Off	Operating mode not active
		Green, continuous light	Operating mode "Adjust"
4	LAS	Off	Operating mode not active
		Green, continuous light	Operating mode "Alignment-laser mounting support"
5	LLC	Off	Operating mode not active
		Green, continuous light	LLC without interruption
		Red, continuous light	LLC interrupted at least once
6	PWR	Off	No supply voltage
		Green, flashing	Device ok, initialization phase
		Green, continuous light	Data transmission active
		Red, flashing	Data transmission interrupted
		Red, continuous light	Device error
7	TMP	Off	Operating temperature OK
		Orange, continuous light	Operating temperature critical





FE 📥

Operation and display

Leuze

LED	Display	Meaning
7 TMP	Red, continuous light	Operating temperature exceeded or not met
8 LSR	Off	With function reserve
	Orange, continuous light	Device OK, warning set
9 BUS	Off	No supply voltage
	Green, flashing	Device waiting for communication to be re-established, no data exchange
	Green, continuous light	Communication with IO-Controller established, data exchange active
	Orange, flashing	PROFINET wave function activated, the PWR and BUS LEDs flash in sync in orange
	Red, flashing	Parameterization or configuration failed, no data exchange
	Red, continuous light	Bus error, no communication established to the IO controller
10 OLK	Off	Fault
	Green, continuous light	No data transmission
	Orange, continuous light	Data transmission active
11 ERL	Off	Link OK
	Orange, continuous light	Missing link (Ethernet cable connection) on the second device
	Red, continuous light	No cable-connected link to the connected device
12 LINK	Off	No cable-connected link to the connected device
	Green, continuous light	Link OK
	Orange, continuous light	Data transmission active
13 SIGNAL QUALITY	2 red, 2 orange and 4 green	Received signal level

Suitable receivers

 Part no.	Designation	Article	Description
50134418	DDLS 548i 120.4	Optical data transmission	Special version: Operation of parallel light axes, Not influenced by reflective surfaces, Remote diagnosis via web server Working range: 100 120.000 mm Transmission frequency: F4 Interface: PROFINET Connection: Connector, M12

Part number code

Part designation: DDLS 5XXX YYY.Z A B CC

DDLS	Optical transceiver for digital data transmission
5XXX	Series 508i: without integrated web server for remote diagnostics 508i: with integrated web server for remote diagnostics 538: without integrated web server for remote diagnostics (EtherCAT) 548i: with integrated web server for remote diagnostics
YYY	Range for data transmission in m
Z	Frequency of the transmitter 0: Frequency F0 1: Frequency F1 2: Frequency F2 3: Frequency F3 4: Frequency F4
A	Option L: integrated laser alignment aid (for transmitter/receiver) n/a: standard

Part number code



В	Special equipment H: with heating n/a: no special equipment
СС	Special equipment W: transmission optics with larger opening angle (on request) n/a: no special equipment
	Note
A	t A list with all available device types can be found on the Leuze website at www.leuze.com.

Notes

•

	Observe intended use!
	✤ This product is not a safety sensor and is not intended as personnel protection.
	✤ The product may only be put into operation by competent persons.
\frown	♦ Only use the product in accordance with its intended use.

For UL applications:
✤ For UL applications, use is only permitted in Class 2 circuits in accordance with the NEC (National Electric Code).

ATTENTION! INVISIBLE LASER RADIATION - CLASS 1M LASER PRODUCT
Do not expose users of telescopic optics! The device satisfies the requirements of IEC 60825-1:2007 (EN 60825-1:2007) safety regulations for a product of laser class 1M as well as the U.S. 21 CFR 1040.10 regulations with deviations corresponding to Laser Notice No. 50 from June 24, 2007.
* Do not expose users of telescopic optics! The device satisfies the requirements of IEC 60825-1:2007 (EN 60825-1:2007) safety regulations for a product of laser class 1M as well as the U.S. 21 CFR 1040.10 regulations with deviations corresponding to Laser Notice No. 50 from June 24, 2007.
S Looking into the beam path for extended periods using telescope optics may damage the eye's retina. Never look using telescope optics into the laser beam or in the direction of reflecting beams.
 CAUTION! The use of operating and adjusting devices other than those specified here or the carrying out of differing procedures may lead to dangerous exposure to radiation! The use of optical instruments or devices (e.g., magnifying glasses, binoculars) in combination with the device increases the danger of eye damage.
♥ Observe the applicable statutory and local laser protection regulations.
 The device must not be tampered with and must not be changed in any way. There are no user-serviceable parts inside the device. Repairs must only be performed by Leuze electronic GmbH + Co. KG.

Accessories

Leuze

Connection technology - Connection cables

	Part no.	Designation	Article	Description
W D	50132079	KD U-M12-5A-V1- 050	Connection cable	Connection 1: Connector, M12, Axial, Female, A-coded, 5 -pin Connector, LED: No Connection 2: Open end Shielded: No Cable length: 5.000 mm Sheathing material: PVC
Ŵ	50135074	KS ET-M12-4A-P7- 050	Connection cable	Suitable for interface: Ethernet Connection 1: Connector, M12, Axial, Male, D-coded, 4 -pin Connector, LED: No Connection 2: Open end Shielded: Yes Cable length: 5.000 mm Sheathing material: PUR

Connection technology - Interconnection cables

	Part no.	Designation	Article	Description
	50137078	KSS ET-M12-4A- M12-4A-P7-050	Interconnection cable	Suitable for interface: Ethernet Connection 1: Connector, M12, Axial, Male, D-coded, 4 -pin Connection 2: Connector, M12, Axial, Male, D-coded, 4 -pin Shielded: Yes Cable length: 5,000 mm Sheathing material: PUR
	50135081	KSS ET-M12-4A- RJ45-A-P7-050	Interconnection cable	Suitable for interface: Ethernet Connection 1: Connector, M12, Axial, Male, D-coded, 4 -pin Connection 2: RJ45 Shielded: Yes Cable length: 5,000 mm Sheathing material: PUR

Connection technology - Connectors

	Part no.	Designation	Article	Description
-	50020501	KD 095-5A	Connector	Connection: Connector, M12, Axial, Female, A-coded, 5 -pin
	50112155	S-M12A-ET	Connector	Suitable for interface: Ethernet Connection: Connector, M12, Axial, Male, D-coded, 4 -pin

Accessories

Leuze

Services

 Part no.	Designation	Article	Description
S981001	CS10-S-110	Start-up support	Details: Performed at location of customer's choosing, duration: max. 10 hours. Conditions: Devices and connection cables are already mounted, price not including travel costs and, if applicable, accommodation expenses.
S981005	CS10-T-110	Product training	Details: Location and content to be agreed upon, duration: max. 10 hours. Conditions: Price not including travel costs and, if applicable, accommodation expenses.

	Note
6	A list with all available accessories can be found on the Leuze website in the Download tab of the article detailed page.