

Technical data sheet Light curtain receiver Part no.: 50131881 CML720i-R05-2400.R/PN-M12



 Leuze electronic GmbH + Co. KG
 info@leuze.com • www.leuze.com
 changes

 The Sensor People
 In der Braike 1, D-73277 Owen/Germany
 Phone: +49 7021 573-0 • Fax: +49 7021 573-199
 eng • 2025-04-05

Technical data

Leuze

Basic data Series 720 **Operating principle** Throughbeam principle Device type Receiver Accessories for the use of the BT-2R1 Contains Application Object measurement **Special version** Special version Crossed-beam scanning Diagonal-beam scanning Parallel-beam scanning **Optical data Operating range** 0.1 ... 3.5 m **Operating range** Guaranteed operating range Operating range limit 0.1 ... 4.5 m **Operating range limit** Typical operating range Measurement field length 2,400 mm Number of beams 480 Piece(s) Beam spacing 5 mm **Measurement data** Minimum object diameter 10 mm **Electrical data** Protective circuit Polarity reversal protection Short circuit protected Transient protection Performance data Supply voltage U_B 18 ... 30 V, DC 0 ... 15 %, From U_B **Residual ripple** 0 ... 435 mA, The specified values refer **Open-circuit current** to the entire package consisting of transmitter and receiver. Inputs/outputs selectable 100 mA Output current, max. Input resistance 6,000 Ω Number of inputs/outputs selectable 2 Piece(s) Туре Inputs/outputs selectable Voltage type, outputs DC Switching voltage, outputs Typ. U_B / 0 V Voltage type, inputs DC Switching voltage, inputs high: ≥6V low: $\leq 4 \text{ V}$ Input/output 1 Activation/disable delay 1 ms

Time behavior

Readiness delay	1,500 ms
Cycle time	14.8 ms
Response time per beam	30 µs

Interface

Туре

PROFINET

	PROFINET	
	Function	Process
	Conformance class	
	Protocol	PROFINET RT
	Switch functionality	Integrated 10 Mbit/s
	Transmission speed	100 Mbit/s
S	ervice interface	
Ту	ре	IO-Link
	IO-Link Function	Configuration via software
	Function	Service
C	onnection	
N	umber of connections	3 Piece(s)
PI	ug outlet	Rear side
	Connection 1	Configuration interface
	Function	Configuration interface
		Connection to transmitter
		Signal IN
		Signal OUT
	Type of composition	Voltage supply
	Type of connection Thread size	Connector M12
		Male
	Type Material	Metal
	No. of pins	8 -pin
	Encoding	A-coded
	Literating	,,,,,,,,,,,,,,,,,,,,,,,,,,,,,,,,,,,,,,,
	Connection 2	
	Function	BUS IN
	Type of connection	Connector
	Thread size	M12
	Туре	Female
	Material	Metal
	No. of pins	4 -pin
	Encoding	D-coded
	Connection 3	
	Function	BUS OUT
	Type of connection	Connector
	Thread size	M12
	Туре	Female
	Material	Metal
	No. of pins	4 -pin
	Encoding	D-coded
м	echanical data	
		0.11
	esign	Cubic
	mension (W x H x L)	29 mm x 35.4 mm x 2,423 mm
	ousing material etal housing	Metal Aluminum
	etar nousing ens cover material	Plastic
	et weight	2,500 g
	ousing color	Silver
Type of fastening		Groove mounting
1		Via optional mounting device
		-

Technical data

Leuze

Operation and display

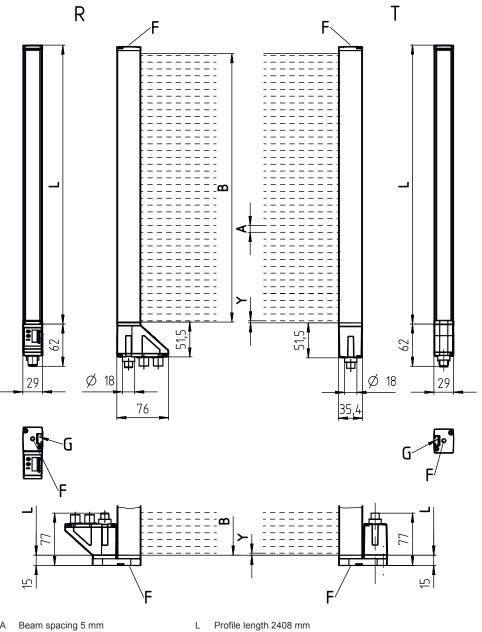
Type of display	LED	
	OLED display	
Number of LEDs	4 Piece(s)	
Type of configuration	Software	
	Teach-in	
Environmental data		
Ambient temperature, operation	-30 60 °C	
Ambient temperature, operation	-30 00 C	
Ambient temperature, storage	-40 70 °C	
Ambient temperature, storage		
Ambient temperature, storage		
Ambient temperature, storage	-40 70 °C	
Ambient temperature, storage Certifications Degree of protection	-40 70 °C	
Ambient temperature, storage Certifications Degree of protection Protection class	-40 70 °C IP 65 III	

Classification

Customs tariff number	90314990
ECLASS 5.1.4	27270910
ECLASS 8.0	27270910
ECLASS 9.0	27270910
ECLASS 10.0	27270910
ECLASS 11.0	27270910
ECLASS 12.0	27270910
ECLASS 13.0	27270910
ECLASS 14.0	27270910
ECLASS 15.0	27270910
ETIM 5.0	EC002549
ETIM 6.0	EC002549
ETIM 7.0	EC002549
ETIM 8.0	EC002549
ETIM 9.0	EC002549
ETIM 10.0	EC002549

Dimensioned drawings

All dimensions in millimeters



- Beam spacing 5 mm А
- В Measurement field length 2400 mm
- F M6 thread G Fastening groove
- Transmitter Т
- R Receiver
- 2.5 mm Υ

Leuze

Dimensioned drawings

We reserve the right to make technical

Connection 2 X2A Function BUS IN Type of connection Connector Thread size M12 Female Туре Material Metal No. of pins 4 -pin Encoding D-coded

Pin Pin assignment

1	TD0+		
2	RD0+		
3	TD0-		
4	RD0-		

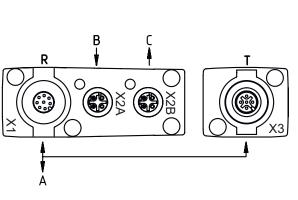
Electrical connection Connection 1

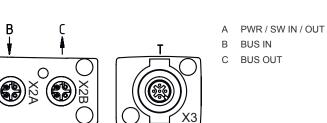
Function	Configuration interface
	Connection to transmitter
	Signal IN
	Signal OUT
	Voltage supply
Type of connection	Connector
Thread size	M12
Туре	Male
Material	Metal
No. of pins	8 -pin
Encoding	A-coded

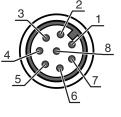
X1

Pin Pin assignment

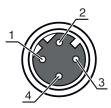
1	V+
2	I/O 1
3	GND
4	IO-Link
5	I/O 2
6	RS 485 Tx+
7	RS 485 Tx+
8	FE/SHIELD







Leuze



Electrical connection

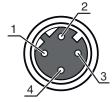
Connection 3

Leuze

Function	BUS OUT
Type of connection	Connector
Thread size	M12
Туре	Female
Material	Metal
No. of pins	4 -pin
Encoding	D-coded

X2B

Pin	Pin assignment
1	TD0+
2	RD0+
3	TD0-
4	RD0-



Operation and display

LED	Display	Meaning
1	Green, continuous light	Operational readiness
	Green, flashing	Teach / error
2	Yellow, continuous light	Light path free, with function reserve
	Yellow, flashing	No function reserve
	Off	Object detected
3	Green, continuous light (at the X2A / X2B connector)	Link
4	Yellow, continuous light (at the X2A / X2B connector)	Activity

Suitable transmitters

 Part no.	Designation	Article	Description
50119478	CML720i-T05- 2400.R-M12	Light curtain transmitter	Operating range: 0.1 3.5 m Connection: Connector, M12, Rear side, 5 -pin

Part number code

Part designation: CML7XXi-YZZ-AAAA.BCCCDDD-EEEFFF

Operating principle Measuring light curtain
Series 720i: 720i series 730i: 730i series
Device type T: transmitter R: receiver
Beam spacing 05: 5 mm 10: 10 mm 20: 20 mm 40: 40 mm
Measurement field length [mm], dependent on beam spacing
Equipment A: Axial connector outlet R: Rear connector outlet

Part number code



CCC	Interface L: IO-Link //N: CANopen /PB: PROFIBUS /PN: PROFINET //CV: Analog current and voltage output
	/D3: RS 485 Modbus
DDD	Special equipment -PS: Power Setting
EEE	Electrical connection M12: M12 connector
FFF	-EX: Explosion protection
	Note
1	A list with all available device types can be found on the Leuze website at www.leuze.com.

Notes

Observe intended use!
 This product is not a safety sensor and is not intended as personnel protection. The product may only be put into operation by competent persons. Only use the product in accordance with its intended use.

For UL application

s:

🗞 For UL applications, use is only permitted in Class 2 circuits in accordance with the NEC (National Electric Code).

These proximity switches shall be used with UL Listed Cable assemblies rated 30V, 0.5A min, in the field installation, or equivalent (categories: CYJV/ CYJV7 or PVVA/PVVA7)

Accessories

Connection technology - Connection cables

	Part no.	Designation	Article	Description
	50132079	KD U-M12-5A-V1- 050	Connection cable	Connection 1: Connector, M12, Axial, Female, A-coded, 5 -pin Connector, LED: No Connection 2: Open end Shielded: No Cable length: 5.000 mm Sheathing material: PVC
W	50135074	KS ET-M12-4A-P7- 050	Connection cable	Suitable for interface: Ethernet Connection 1: Connector, M12, Axial, Male, D-coded, 4 -pin Connector, LED: No Connection 2: Open end Shielded: Yes Cable length: 5.000 mm Sheathing material: PUR

Accessories

Leuze

Connection technology - Interconnection cables

	Part no.	Designation	Article	Description
	50135081	KSS ET-M12-4A- RJ45-A-P7-050	Interconnection cable	Suitable for interface: Ethernet Connection 1: Connector, M12, Axial, Male, D-coded, 4 -pin Connection 2: RJ45 Shielded: Yes Cable length: 5,000 mm Sheathing material: PUR

Connection technology - Y distribution cables

	Part no.	Designation	Article	Description
	50118183	K-Y1 M12A-5m- M12A-S-PUR	Interconnection cable	Connection 1: Connector, M12, Axial, Female, A-coded, 5 -pin Connection 2: Connector, M12, Axial, Male, A-coded, 5 -pin Connection 3: Connector, M12, Axial, Female, A-coded, 8 -pin Shielded: Yes Cable length fork 1: 5,000 mm Cable length fork 2: 150 mm Sheathing material: PUR

Mounting technology - Mounting brackets

 Part no.	Designation	Article	Description
 50142900	BT 700M.5-2SET	Mounting device set	Design of mounting device: Bracket mounting Fastening, at system: Through-hole mounting, T slotted hole Mounting bracket, at device: Screw type, Sliding block Type of mounting device: Rigid Material: Steel

Mounting technology - Swivel mounts

	Part no.	Designation	Article	Description
RR.	429029	BT-2RG	Mounting bracket set	Fastening, at system: Through-hole mounting Mounting bracket, at device: Clampable Type of mounting device: Turning, 360° Material: Metal, Plastic

Configuration devices

 Part no.	Designation	Article	Description
50121098	SET MD12-US2-IL1.1 + Zub.	Diagnostics set	Interface: USB Connections: 2 Piece(s) Degree of protection: IP 20

Accessories

Leuze

Services

 Part no.	Designation	Article	Description
S981001	CS10-S-110	Start-up support	Details: Performed at location of customer's choosing, duration: max. 10 hours. Conditions: Devices and connection cables are already mounted, price not including travel costs and, if applicable, accommodation expenses.
S981005	CS10-T-110	Product training	Details: Location and content to be agreed upon, duration: max. 10 hours. Conditions: Price not including travel costs and, if applicable, accommodation expenses.

	Note
6	A list with all available accessories can be found on the Leuze website in the Download tab of the article detailed page.