

Technical data sheet Light curtain receiver Part no.: 50123630 CML720i-R20-150.R/D3-M12



 Leuze electronic GmbH + Co. KG
 info@leuze.com • www.leuze.com
 changes

 The Sensor People
 In der Braike 1, D-73277 Owen/Germany
 Phone: +49 7021 573-0 • Fax: +49 7021 573-199
 eng • 2024-06-21

Technical data

Leuze

Basic data Series 720 Throughbeam principle **Operating principle** Device type Receiver Contains Accessories for the use of the BT-2R1 Application Object measurement **Special version** Special version Crossed-beam scanning Diagonal-beam scanning Parallel-beam scanning **Optical data Operating range** 0.3 ... 7 m **Operating range** Guaranteed operating range Operating range limit 0.2 ... 9 m **Operating range limit** Typical operating range Measurement field length 150 mm Number of beams 8 Piece(s) Beam spacing 20 mm **Measurement data** Minimum object diameter 30 mm **Electrical data** Protective circuit Polarity reversal protection Short circuit protected Transient protection Performance data Supply voltage U_R 18 ... 30 V, DC 0 ... 15 %, From U_B **Residual ripple** 0 ... 135 mA, The specified values refer **Open-circuit current** to the entire package consisting of transmitter and receiver. Inputs/outputs selectable 100 mA Output current, max. Input resistance 6,000 Ω Number of inputs/outputs selectable 2 Piece(s) Туре Inputs/outputs selectable DC Voltage type, outputs Typ. U_B / 0 V Switching voltage, outputs high: ≥6V Switching voltage, inputs low: $\leq 4 \text{ V}$ Input/output 1 Activation/disable delay 1 ms Time behavior Cycle time 1 ms Response time per beam 30 µs Interface Туре RS 485 Modbus RS 485 Process Function

| уре | IO-Link |
|--------------------------------|-------------------------------|
| IO-Link | |
| Function | Configuration via software |
| | Service |
| Connection | |
| lumber of connections | 2 Piece(s) |
| Plug outlet | Rear side |
| | |
| Connection 1 | |
| Function | Configuration interface |
| | Connection to transmitter |
| | Signal IN |
| | Signal OUT |
| | Voltage supply |
| Type of connection | Connector |
| Thread size | M12 |
| Туре | Male |
| Material | Metal |
| No. of pins | 8 -pin |
| Encoding | A-coded |
| | |
| Connection 2 | |
| Function | BUS IN |
| | BUS OUT |
| Type of connection | Connector |
| Thread size | M12 |
| Туре | Female |
| Material | Metal |
| No. of pins | 5 -pin |
| Encoding | B-coded |
| Mechanical data | |
| Design | Cubic |
| Dimension (W x H x L) | 29 mm x 35.4 mm x 183 mm |
| lousing material | Metal |
| Metal housing | Aluminum |
| ens cover material | Plastic |
| Net weight | 400 g |
| lousing color | Silver |
| Type of fastening | Groove mounting |
| | Via optional mounting device |
| Operation and display | |
| | |
| Type of display | |
| | OLED display |
| Number of LEDs | 2 Piece(s) |
| Type of configuration | Software |
| Instational controls | Teach-in Mombrana kaybaard |
| Operational controls | Membrane keyboard |
| Environmental data | |
| Ambient temperature, operation | -30 60 °C |
| Ambient temperature, storage | -40 70 °C |

Technical data

Certifications

| Degree of protection | IP 65 |
|----------------------|---------------|
| Protection class | III |
| Certifications | c UL US |
| Standards applied | IEC 60947-5-2 |

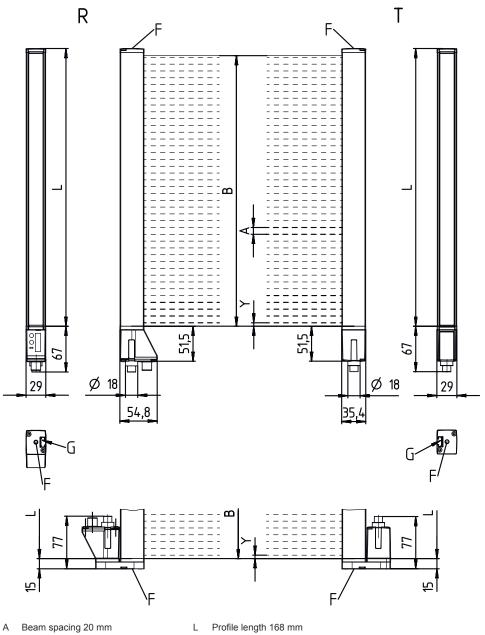
Classification

| Customs tariff number | 90314990 |
|-----------------------|----------|
| ECLASS 5.1.4 | 27270910 |
| ECLASS 8.0 | 27270910 |
| ECLASS 9.0 | 27270910 |
| ECLASS 10.0 | 27270910 |
| ECLASS 11.0 | 27270910 |
| ECLASS 12.0 | 27270910 |
| ECLASS 13.0 | 27270910 |
| ECLASS 14.0 | 27270910 |
| ETIM 5.0 | EC002549 |
| ETIM 6.0 | EC002549 |
| ETIM 7.0 | EC002549 |
| ETIM 8.0 | EC002549 |
| ETIM 9.0 | EC002549 |
| | |



Dimensioned drawings

All dimensions in millimeters



B Measurement field length 150 mm

M6 thread

Fastening groove

F

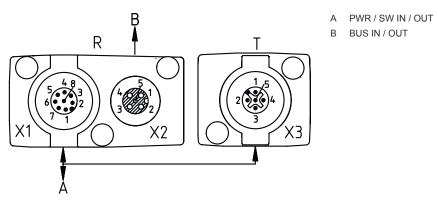
G

- n T Transmitter
 - Receiver
 - R Rec
 - Y 5 mm

Leuze

Dimensioned drawings





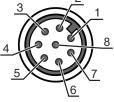
Electrical connection

Connection 1

| Function | Configuration interface |
|--------------------|---------------------------|
| | Connection to transmitter |
| | Signal IN |
| | Signal OUT |
| | Voltage supply |
| Type of connection | Connector |
| Thread size | M12 |
| Туре | Male |
| Material | Metal |
| No. of pins | 8 -pin |
| Encoding | A-coded |

Pin Pin assignment

| 1 | V+ | | |
|---|------------|--|--|
| 2 | I/O 1 | | |
| 3 | GND | | |
| 4 | IO-Link | | |
| 5 | I/O 2 | | |
| 6 | RS 485 Tx+ | | |
| 7 | RS 485 Tx+ | | |
| 8 | FE/SHIELD | | |
| | | | |



Connection 2

| Function | BUS IN |
|--------------------|-----------|
| | BUS OUT |
| Type of connection | Connector |
| Thread size | M12 |
| Туре | Female |
| Material | Metal |
| No. of pins | 5 -pin |
| Encoding | B-coded |

Electrical connection

Pin Pin assignment 1 V+ 2 Tx 3 PB GND 4 Tx+ 5 FE/SHIELD



| LED | Display | Meaning |
|-----|--------------------------|--|
| 1 | Green, continuous light | Operational readiness |
| | Green, flashing | Teach / error |
| 2 | Yellow, continuous light | Light path free, with function reserve |
| | Yellow, flashing | No function reserve |
| | Off | Object detected |

Suitable transmitters

| Part no. | Designation | Article | Description |
|--------------|---------------------------|------------------------------|---|
| 50119505 | CML720i-T20-150.R- M12 | Light curtain transmitter | Operating range: 0.3 7 m Connection: Connector, M12, Rear side, 5 -pin |

Part number code

Part designation: CML7XXi-YZZ-AAAA.BCCCDDD-EEEFFF

| CML | Operating principle Measuring light curtain |
|------|---|
| 7XXi | Series 720i: 720i series 730i: 730i series |
| Y | Device type T: transmitter R: receiver |
| 22 | Beam spacing 05: 5 mm 10: 10 mm 20: 20 mm 40: 40 mm |
| AAAA | Measurement field length [mm], dependent on beam spacing |
| В | Equipment A: Axial connector outlet R: Rear connector outlet |
| ccc | Interface L: IO-Link /CN: CANopen /PB: PROFIBUS /PN: PROFINET /CV: Analog current and voltage output /D3: RS 485 Modbus |



Part number code



| DDD | Special equipment -PS: Power Setting |
|-----|--|
| EEE | Electrical connection M12: M12 connector |
| FFF | -EX: Explosion protection |
| | Note |
| A | ∜ A list with all available device types can be found on the Leuze website at www.leuze.com. |

Notes

| Observe intended use! |
|---|
| This product is not a safety sensor and is not intended as personnel protection. The product may only be put into operation by competent persons. Only use the product in accordance with its intended use. |



For UL applications:

 For UL applications, use is only permitted in Class 2 circuits in accordance with the NEC (National Electric Code).
 These proximity switches shall be used with UL Listed Cable assemblies rated 30V, 0.5A min, in the field installation, or equivalent (categories: CYJV/ CYJV7 or PVVA/PVVA7)

Accessories

Connection technology - Connection cables

| Part no. | Designation | Article | Description |
|--------------|------------------------|------------------|---|
| 50132079 | KD U-M12-5A-V1- 050 | Connection cable | Connection 1: Connector, M12, Axial, Female, A-coded, 5 -pin Connector, LED: No Connection 2: Open end Shielded: No Cable length: 5.000 mm Sheathing material: PVC |

Connection technology - Y distribution cables

| | Part no. | Designation | Article | Description |
|--|----------|-----------------------------|-----------------------|--|
| | 50118183 | K-Y1 M12A-5m- M12A-S-PUR | Interconnection cable | Connection 1: Connector, M12, Axial, Female, A-coded, 5 -pin Connection 2: Connector, M12, Axial, Male, A-coded, 5 -pin Connection 3: Connector, M12, Axial, Female, A-coded, 8 -pin Shielded: Yes Cable length fork 1: 5,000 mm Cable length fork 2: 150 mm Sheathing material: PUR |

Leuze

Accessories

Mounting technology - Mounting brackets

| Part no. | Designation | Article | Description |
|--------------|----------------|---------------------|---|
| 50142900 | BT 700M.5-2SET | Mounting device set | Design of mounting device: Bracket mounting Fastening, at system: Through-hole mounting, T slotted hole Mounting bracket, at device: Screw type, Sliding block Type of mounting device: Rigid Material: Steel |

Mounting technology - Swivel mounts

| | Part no. | Designation | Article | Description |
|-----|----------|-------------|----------------------|---|
| RR. | 429029 | BT-2RG | Mounting bracket set | Fastening, at system: Through-hole mounting Mounting bracket, at device: Clampable Type of mounting device: Turning, 360° Material: Metal, Plastic |

Services

| Part no. | Designation | Article | Description |
|--------------|-------------|------------------|--|
| S981001 | CS10-S-110 | Start-up support | Details: Performed at location of customer's choosing, duration: max. 10 hours. Conditions: Devices and connection cables are already mounted, price not including travel costs and, if applicable, accommodation expenses. |
| S981005 | CS10-T-110 | Product training | Details: Location and content to be agreed upon, duration: max. 10 hours. Conditions: Price not including travel costs and, if applicable, accommodation expenses. |

| - | |
|---|--|
| 4 | |
| | |
| | |

Note

the A list with all available accessories can be found on the Leuze website in the Download tab of the article detailed page.