

## **Technical data sheet Light curtain receiver** Part no.: 50119234 CML730i-R05-2000.R/CV-M12



 Leuze electronic GmbH + Co. KG
 info@leuze.com • www.leuze.com
 changes

 The Sensor People
 In der Braike 1, D-73277 Owen/Germany
 Phone: +49 7021 573-0 • Fax: +49 7021 573-199
 eng • 2024-06-21

## **Technical data**

# Leuze

#### Basic data

Series	730
Operating principle	Throughbeam principle
Device type	Receiver
Contains	Accessories for the use of the BT-2R1
Application	Detection of transparent objects
	Object measurement
Special version	
Special version	Crossed-beam scanning
	Diagonal-beam scanning
	Parallel-beam scanning
Optical data	
Operating range	0.1 4.5 m

Operating range	Guaranteed operating range
Operating range, transparent media	0.1 1.75 m
Operating range limit	0.1 6 m
Operating range limit	Typical operating range
Measurement field length	2,000 mm
Number of beams	400 Piece(s)
Beam spacing	5 mm
Measurement data	
Minimum object diameter	10 mm
Electrical data	
Protective circuit	Polarity reversal protection
	Short circuit protected
	Transient protection
Performance data	
Supply voltage U <sub>B</sub>	18 30 V, DC
Residual ripple	0 15 %, From U <sub>B</sub>
Open-circuit current	0 435 mA, The specified values refer to the entire package consisting of trans- mitter and receiver.
Outputs	
Number of analog outputs	2 Piece(s)
Analog outputs Type	Analog output
Current	0 24 mA
Voltage	0 11 V
Analog output 1	
Туре	Voltage

Current

Туре Analog output 2

Туре

	Inputs/outputs selectable		
	Output current, max.	100 mA	
	Input resistance	6,000 Ω	
	Number of inputs/outputs selectable	2 Piece(s)	
	Туре	Inputs/outputs selectable	
	Voltage type, outputs	DC	
	Switching voltage, outputs	Тур. U <sub>в</sub> / 0 V	
	Voltage type, inputs	DC	
	Switching voltage, inputs	high: ≥6V	
		low: $\leq 4 \text{ V}$	
	Input/output 1 Activation/disable delay	1 ms	
	Activation/disable delay	11115	
Ti	ime behavior		
R	eadiness delay	450 ms	
C	ycle time	4.15 ms	
R	esponse time per beam	10 µs	
_			
S	ervice interface		
Ту	vpe	IO-Link	
	IO-Link Function	Configuration via coffuero	
	Function	Configuration via software Service	
		Service	
С	onnection		
N	umber of connections	2 Piece(s)	
	ug outlet	Rear side	
	Connection 1		
	Function	Configuration interface	
		Signal IN	
		Signal OUT	
		Voltage supply	
	Type of connection	Connector	
	Thread size	M12	
	Туре	Male	
	Material	Metal	
	No. of pins Encoding	8 -pin	
	Encoding	A-coded	
	Connection 2		
	Function	Connection to transmitter	
	Type of connection	Connector	
	Thread size	M12	
	Туре	Female	
	Material	Metal	
	No. of pins	5 -pin	
	Encoding	A-coded	
М	echanical data		
D	esign	Cubic	
D	imension (W x H x L)	29 mm x 35.4 mm x 2,023 mm	
H	ousing material	Metal	
Μ	etal housing	Aluminum	
Le	ens cover material	Plastic	
N	et weight	2,150 g	
Н	ousing color	Silver	
1000			

info@leuze.com • www.leuze.com changes

Type of fastening

Groove mounting

Via optional mounting device

## **Technical data**

# Leuze

#### **Operation and display**

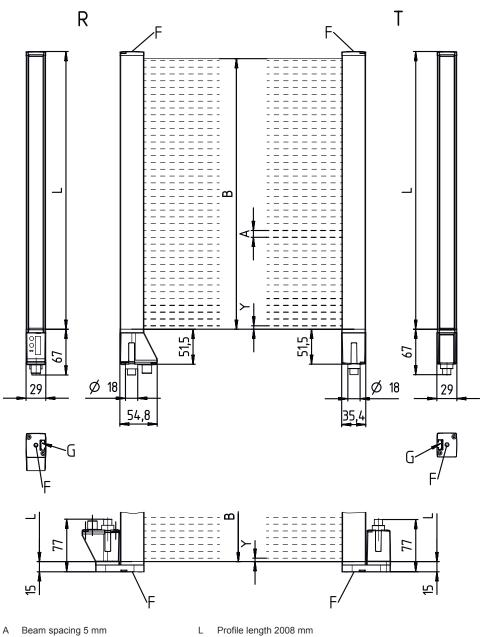
Type of display	LED		
	OLED display		
Number of LEDs	2 Piece(s)		
Type of configuration	Software		
	Teach-in		
Operational controls	Membrane keyboard		
Environmental data			
Ambient temperature, operation -30 60 °C			
Ambient temperature, storage	-40 70 °C		
Certifications			
Degree of protection	IP 65		
Protection class	III		
Certifications	c UL US		
Standards applied	IEC 60947-5-2		

#### Classification

Customs tariff number	90314990
ECLASS 5.1.4	27270910
ECLASS 8.0	27270910
ECLASS 9.0	27270910
ECLASS 10.0	27270910
ECLASS 11.0	27270910
ECLASS 12.0	27270910
ECLASS 13.0	27270910
ECLASS 14.0	27270910
ETIM 5.0	EC002549
ETIM 6.0	EC002549
ETIM 7.0	EC002549
ETIM 8.0	EC002549
ETIM 9.0	EC002549

### **Dimensioned drawings**

All dimensions in millimeters



- Beam spacing 5 mm А
- В Measurement field length 2000 mm
- F M6 thread G
  - Fastening groove
- Transmitter R Receiver
- 2.5 mm Υ

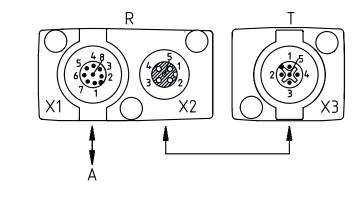
Т

## Leuze

## **Dimensioned drawings**



## Dimensioned drawings



A PWR / SW IN / OUT

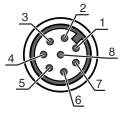
## **Electrical connection**

**Connection 1** 

Function	Configuration interface
	Signal IN
	Signal OUT
	Voltage supply
Type of connection	Connector
Thread size	M12
Туре	Male
Material	Metal
No. of pins	8 -pin
Encoding	A-coded

#### Pin Pin assignment

1	V+		
2	I/O 1		
3	GND		
4	IO-Link		
5	I/O 2		
6	OUT V		
7	OUT mA		
8	AGND		

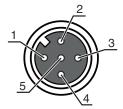


#### **Connection 2**

Function	Connection to transmitter
Type of connection	Connector
Thread size	M12
Туре	Female
Material	Metal
No. of pins	5 -pin
Encoding	A-coded

#### Pin Pin assignment

1	FE/SHIELD
2	V+
3	GND
4	RS 485 Tx+
5	RS 485 Tx-



### **Operation and display**

LED	Display	Meaning
1	Green, continuous light	Operational readiness
	Green, flashing	Teach / error
2	Yellow, continuous light	Light path free, with function reserve
	Yellow, flashing	No function reserve
	Off	Object detected

#### Suitable transmitters

 Part no.	Designation	Article	Description
50118936	CML730i-T05- 2000.R-M12	Light curtain transmitter	Operating range: 0.1 4 m Connection: Connector, M12, Rear side, 5 -pin

#### Part number code

Part designation: CML7XXi-YZZ-AAAA.BCCCDDD-EEEFFF

CML	Operating principle Measuring light curtain
7XXi	Series           720i: 720i series           730i: 730i series
Y	Device type T: transmitter R: receiver
22	Beam spacing           05: 5 mm           10: 10 mm           20: 20 mm           40: 40 mm
AAAA	Measurement field length [mm], dependent on beam spacing
В	Equipment A: Axial connector outlet R: Rear connector outlet
ccc	Interface L: IO-Link /CN: CANopen /PB: PROFIBUS /PN: PROFINET /CV: Analog current and voltage output /D3: RS 485 Modbus
DDD	Special equipment -PS: Power Setting
EEE	Electrical connection M12: M12 connector
FFF	-EX: Explosion protection
Note	
A list wi	th all available device types can be found on the Leuze website at www.leuze.com.

Leuze

#### Notes

#### Observe intended use!

♥ This product is not a safety sensor and is not intended as personnel protection.

 $\ensuremath{^{\ensuremath{\Downarrow}}}$  The product may only be put into operation by competent persons.

 $\ensuremath{^{\ensuremath{\Downarrow}}}$  Only use the product in accordance with its intended use.

	For UL applications:
A	<ul> <li>For UL applications, use is only permitted in Class 2 circuits in accordance with the NEC (National Electric Code).</li> <li>These proximity switches shall be used with UL Listed Cable assemblies rated 30V, 0.5A min, in the field installation, or equivalent (categories: CYJV/ CYJV7 or PVVA/PVVA7)</li> </ul>

#### Accessories

#### Connection technology - Connection cables

	Part no.	Designation	Article	Description
	50135128	KD S-M12-8A-P1-050	Connection cable	Connection 1: Connector, M12, Axial, Female, A-coded, 8 -pin Connector, LED: No Connection 2: Open end Shielded: Yes Cable length: 5.000 mm Sheathing material: PUR

#### Connection technology - Interconnection cables

	Part no.	Designation	Article	Description
	50129781	KDS DN-M12-5A- M12-5A-P3-050	Interconnection cable	Suitable for interface: DeviceNet, CANopen Connection 1: Connector, M12, Axial, Female, A-coded, 5 -pin Connection 2: Connector, M12, Axial, Male, A-coded, 5 -pin Shielded: Yes Cable length: 5,000 mm Sheathing material: PUR

#### Mounting technology - Mounting brackets

	Part no.	Designation	Article	Description
1 + 1 + + + + + + + + + + + + + + + + +	50142900	BT 700M.5-2SET	Mounting device set	Design of mounting device: Bracket mounting Fastening, at system: Through-hole mounting, T slotted hole Mounting bracket, at device: Screw type, Sliding block Type of mounting device: Rigid Material: Steel

Leuze

#### Accessories

# Leuze

## Mounting technology - Swivel mounts

	Part no.	Designation	Article	Description
ęę.	429029	BT-2RG	Mounting bracket set	Fastening, at system: Through-hole mounting Mounting bracket, at device: Clampable Type of mounting device: Turning, 360° Material: Metal, Plastic

## Configuration devices

 Part no.	Designation	Article	Description
50121098	SET MD12-US2-IL1.1 + Zub.	Diagnostics set	Interface: USB Connections: 2 Piece(s) Degree of protection: IP 20

#### Services

 Part no.	Designation	Article	Description
S981001	CS10-S-110	Start-up support	Details: Performed at location of customer's choosing, duration: max. 10 hours. Conditions: Devices and connection cables are already mounted, price not including travel costs and, if applicable, accommodation expenses.
S981005	CS10-T-110	Product training	Details: Location and content to be agreed upon, duration: max. 10 hours. Conditions: Price not including travel costs and, if applicable, accommodation expenses.

	Note
6	∜ A li

🗞 A list with all available accessories can be found on the Leuze website in the Download tab of the article detailed page.