


# **Technical data sheet Light curtain receiver** Part no.: 50131988 CML720i-R40-1570.A/PN-M12



 Leuze electronic GmbH + Co. KG
 info@leuze.com • www.leuze.com
 changes

 The Sensor People
 In der Braike 1, D-73277 Owen/Germany
 Phone: +49 7021 573-0 • Fax: +49 7021 573-199
 eng • 2025-04-05

### **Technical data**

# Leuze

	720
Dperating principle	Throughbeam principle
Device type	Receiver
Contains	2x BT-NC sliding block
pplication	Object measurement
Special version	
pecial version	Crossed-beam scanning
	Diagonal-beam scanning
	Parallel-beam scanning
Optical data	
Dperating range	0.3 7 m
Dperating range	Guaranteed operating range
perating range limit	0.2 9 m
perating range limit	Typical operating range
leasurement field length	1,570 mm
umber of beams	39 Piece(s)
eam spacing	40 mm
leasurement data	
linimum object diameter	50 mm
-	
lectrical data	
rotective circuit	Polarity reversal protection
	Short circuit protected
	Transient protection
Deuferman de def	
Performance data	18 30 \/ DC
Supply voltage U <sub>B</sub> Residual ripple	18 30 V, DC 0 15 %, From U <sub>P</sub>
Open-circuit current	0 350 mA, The specified values refer
open-circuit current	to the entire package consisting of trans mitter and receiver.
Inputs/outputs selectable	
inputs/outputs selectable	
Output current, max.	100 mA
Output current, max. Input resistance	6,000 Ω
Output current, max.	6,000 Ω
Output current, max. Input resistance	6,000 Ω
Output current, max. Input resistance Number of inputs/outputs selectable Type Voltage type, outputs	6,000 Ω 2 Piece(s)
Output current, max. Input resistance Number of inputs/outputs selectable Type	6,000 Ω 2 Piece(s) Inputs/outputs selectable
Output current, max. Input resistance Number of inputs/outputs selectable Type Voltage type, outputs Switching voltage, outputs Voltage type, inputs	6,000 Ω 2 Piece(s) Inputs/outputs selectable DC
Output current, max. Input resistance Number of inputs/outputs selectable Type Voltage type, outputs Switching voltage, outputs	6,000 Ω 2 Piece(s) Inputs/outputs selectable DC Typ. U <sub>B</sub> / 0 V
Output current, max. Input resistance Number of inputs/outputs selectable Type Voltage type, outputs Switching voltage, outputs Voltage type, inputs	6,000 Ω 2 Piece(s) Inputs/outputs selectable DC Typ. U <sub>B</sub> / 0 V DC
Output current, max. Input resistance Number of inputs/outputs selectable Type Voltage type, outputs Switching voltage, outputs Voltage type, inputs Switching voltage, inputs	6,000 Ω 2 Piece(s) Inputs/outputs selectable DC Typ. $U_B / 0 V$ DC high: ≥6V
Output current, max. Input resistance Number of inputs/outputs selectable Type Voltage type, outputs Switching voltage, outputs Voltage type, inputs Switching voltage, inputs Input/output 1	6,000 $\Omega$ 2 Piece(s) Inputs/outputs selectable DC Typ. U <sub>B</sub> / 0 V DC high: $\geq$ 6V Iow: $\leq$ 4 V
Output current, max. Input resistance Number of inputs/outputs selectable Type Voltage type, outputs Switching voltage, outputs Voltage type, inputs Switching voltage, inputs	6,000 Ω 2 Piece(s) Inputs/outputs selectable DC Typ. $U_B / 0 V$ DC high: ≥6V
Output current, max. Input resistance Number of inputs/outputs selectable Type Voltage type, outputs Switching voltage, outputs Voltage type, inputs Switching voltage, inputs Input/output 1 Activation/disable delay	6,000 $\Omega$ 2 Piece(s) Inputs/outputs selectable DC Typ. U <sub>B</sub> / 0 V DC high: $\geq$ 6V Iow: $\leq$ 4 V
Output current, max. Input resistance Number of inputs/outputs selectable Type Voltage type, outputs Switching voltage, outputs Voltage type, inputs Switching voltage, inputs Input/output 1	6,000 $\Omega$ 2 Piece(s) Inputs/outputs selectable DC Typ. U <sub>B</sub> / 0 V DC high: $\geq$ 6V Iow: $\leq$ 4 V
Output current, max. Input resistance Number of inputs/outputs selectable Type Voltage type, outputs Switching voltage, outputs Voltage type, inputs Switching voltage, inputs Input/output 1 Activation/disable delay	6,000 $\Omega$ 2 Piece(s) Inputs/outputs selectable DC Typ. U <sub>B</sub> / 0 V DC high: $\geq$ 6V Iow: $\leq$ 4 V 1 ms
Output current, max. Input resistance Number of inputs/outputs selectable Type Voltage type, outputs Switching voltage, outputs Voltage type, inputs Switching voltage, inputs Input/output 1 Activation/disable delay	6,000 $\Omega$ 2 Piece(s) Inputs/outputs selectable DC Typ. U <sub>B</sub> / 0 V DC high: $\geq$ 6V Iow: $\leq$ 4 V 1 ms 1,500 ms
Output current, max. Input resistance Number of inputs/outputs selectable Type Voltage type, outputs Switching voltage, outputs Voltage type, inputs Switching voltage, inputs Input/output 1 Activation/disable delay ime behavior teadiness delay tycle time	6,000 $\Omega$ 2 Piece(s) Inputs/outputs selectable DC Typ. U <sub>B</sub> / 0 V DC high: $\geq$ 6V low: $\leq$ 4 V 1 ms 1,500 ms 1.57 ms

PROFINET	
Function	Process
Conformance class	В
Protocol	PROFINET RT
Switch functionality	Integrated
Transmission speed	10 Mbit/s
	100 Mbit/s
Service interface	
ӯуре	IO-Link
IO-Link	
Function	Configuration via software
	Service
Connection	
lumber of connections	3 Piece(s)
Plug outlet	Axial
Connection 1	Confirmation into the
Function	Configuration interface
	Connection to transmitter
	Signal IN
	Signal OUT
	Voltage supply
Type of connection	Connector
Thread size	M12
Туре	Male
Material	Metal
No. of pins	8 -pin
Encoding	A-coded
Composition 2	
Connection 2 Function	BUS IN
Type of connection	Connector
Thread size	M12
Туре	Female
Material	Metal
No. of pins	4 -pin
Encoding	D-coded
Encounty	Bioded
Connection 3	
Function	BUS OUT
Type of connection	Connector
Thread size	M12
Туре	Female
Material	Metal
No. of pins	4 -pin
Encoding	D-coded
Mechanical data	
Design	Cubic
Dimension (W x H x L)	29 mm x 35.4 mm x 1,675 mm
lousing material	Metal
letal housing	Aluminum
ens cover material	Plastic
let weight	1,750 g
lousing color	Silver
Type of fastening	Groove mounting
•	

### **Technical data**

# Leuze

#### **Operation and display**

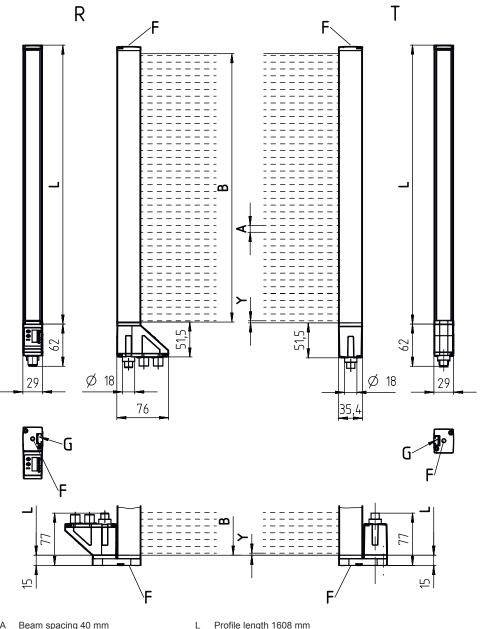
Type of display	LED
	OLED display
Number of LEDs	4 Piece(s)
Type of configuration	Software
	Teach-in
Operational controls	Membrane keyboard
Environmental data	
Ambient temperature, operation	-30 60 °C
Ambient temperature, operation Ambient temperature, storage	-30 60 °C -40 70 °C
Ambient temperature, storage	
Ambient temperature, storage	
Ambient temperature, storage	-40 70 °C
Ambient temperature, storage Certifications Degree of protection	-40 70 °C IP 65
Ambient temperature, storage Certifications Degree of protection Protection class	-40 70 °C IP 65 III

#### Classification

Customs tariff number	90314990
ECLASS 5.1.4	27270910
ECLASS 8.0	27270910
ECLASS 9.0	27270910
ECLASS 10.0	27270910
ECLASS 11.0	27270910
ECLASS 12.0	27270910
ECLASS 13.0	27270910
ECLASS 14.0	27270910
ECLASS 15.0	27270910
ETIM 5.0	EC002549
ETIM 6.0	EC002549
ETIM 7.0	EC002549
ETIM 8.0	EC002549
ETIM 9.0	EC002549
ETIM 10.0	EC002549

### **Dimensioned drawings**

All dimensions in millimeters



- Beam spacing 40 mm А
- В Measurement field length 1570 mm
- F M6 thread G
  - Fastening groove
- Profile length 1608 mm Т
  - Transmitter
- R Receiver
- 5 mm Υ

#### 4/9

Leuze

#### **Dimensioned drawings**

**Connection 2** 

Type of connection Thread size Туре Material No. of pins

Function

	TD0+
2	RD0+
3	TD0-
4	RD0-

#### **Electrical connection Connection 1**

A

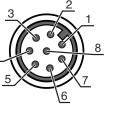
Function	Configuration interface
	Connection to transmitter
	Signal IN
	Signal OUT
	Voltage supply
Type of connection	Connector
Thread size	M12
Туре	Male
Material	Metal
No. of pins	8 -pin
Encoding	A-coded

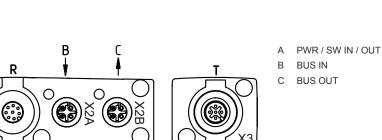
**X1** 

#### Pin Pin assignment

1	V+
2	I/O 1
3	GND
4	IO-Link
5	I/O 2
6	RS 485 Tx+
7	RS 485 Tx+
8	FE/SHIELD

X2A
BUS IN
Connector
M12
Female
Metal
4 -pin
D-coded







## **Electrical connection**

#### **Connection 3**

Function     BUS OUT       Type of connection     Connector       Thread size     M12       Type     Female       Material     Metal
Thread size     M12       Type     Female
Type Female
Material Metal
No. of pins 4 -pin
Encoding D-coded

X2B

Pin	Pin assignment
1	TD0+
2	RD0+
3	TD0-
4	RD0-

# **Operation and display**

LED	Display	Meaning
1	Green, continuous light	Operational readiness
	Green, flashing	Teach / error
2	Yellow, continuous light	Light path free, with function reserve
	Yellow, flashing	No function reserve
	Off	Object detected
3	Green, continuous light (at the X2A / X2B connector)	Link
4	Yellow, continuous light (at the X2A / X2B connector)	Activity

#### Suitable transmitters

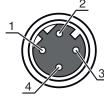
 Part no.	Designation	Article	Description
50119445	CML720i-T40- 1570.A-M12	Light curtain transmitter	Operating range: 0.3 7 m Connection: Connector, M12, Axial, 5 -pin

### Part number code

Part designation: CML7XXi-YZZ-AAAA.BCCCDDD-EEEFFF

CML	Operating principle Measuring light curtain
7XXi	Series           720i: 720i series         730i: 730i series
Y	Device type T: transmitter R: receiver
ZZ	Beam spacing 05: 5 mm 10: 10 mm 20: 20 mm 40: 40 mm
AAAA	Measurement field length [mm], dependent on beam spacing
В	Equipment A: Axial connector outlet R: Rear connector outlet





#### Part number code



CCC	Interface L: IO-Link //N: CANopen /PB: PROFIBUS /PN: PROFINET //CV: Analog current and voltage output
	/D3: RS 485 Modbus
DDD	Special equipment -PS: Power Setting
EEE	Electrical connection M12: M12 connector
FFF	-EX: Explosion protection
	Note
1	A list with all available device types can be found on the Leuze website at www.leuze.com.

#### Notes

Observe intended use!					
<ul> <li>This product is not a safety sensor and is not intended as personnel protection.</li> <li>The product may only be put into operation by competent persons.</li> <li>Only use the product in accordance with its intended use.</li> </ul>					

For UL applications:
----------------------

🗞 For UL applications, use is only permitted in Class 2 circuits in accordance with the NEC (National Electric Code).

These proximity switches shall be used with UL Listed Cable assemblies rated 30V, 0.5A min, in the field installation, or equivalent (categories: CYJV/ CYJV7 or PVVA/PVVA7)

#### Accessories

#### Connection technology - Connection cables

Part no.	Designation	Article	Description
50132079	KD U-M12-5A-V1- 050	Connection cable	Connection 1: Connector, M12, Axial, Female, A-coded, 5 -pin Connector, LED: No Connection 2: Open end Shielded: No Cable length: 5.000 mm Sheathing material: PVC
50135074	KS ET-M12-4A-P7- 050	Connection cable	Suitable for interface: Ethernet Connection 1: Connector, M12, Axial, Male, D-coded, 4 -pin Connector, LED: No Connection 2: Open end Shielded: Yes Cable length: 5.000 mm Sheathing material: PUR

#### Accessories

# Leuze

## Connection technology - Interconnection cables

	Part no.	Designation	Article	Description
	50135081	KSS ET-M12-4A- RJ45-A-P7-050	Interconnection cable	Suitable for interface: Ethernet Connection 1: Connector, M12, Axial, Male, D-coded, 4 -pin Connection 2: RJ45 Shielded: Yes Cable length: 5,000 mm Sheathing material: PUR

# Connection technology - Y distribution cables

	Part no.	Designation	Article	Description
	50118183	K-Y1 M12A-5m- M12A-S-PUR	Interconnection cable	Connection 1: Connector, M12, Axial, Female, A-coded, 5 -pin Connection 2: Connector, M12, Axial, Male, A-coded, 5 -pin Connection 3: Connector, M12, Axial, Female, A-coded, 8 -pin Shielded: Yes Cable length fork 1: 5,000 mm Cable length fork 2: 150 mm Sheathing material: PUR

## Mounting technology - Mounting brackets

 Part no.	Designation	Article	Description
 50142900	BT 700M.5-2SET	Mounting device set	Design of mounting device: Bracket mounting Fastening, at system: Through-hole mounting, T slotted hole Mounting bracket, at device: Screw type, Sliding block Type of mounting device: Rigid Material: Steel

#### Configuration devices

	Part no.	Designation	Article	Description
165	50121098	SET MD12-US2-IL1.1 + Zub.	Diagnostics set	Interface: USB Connections: 2 Piece(s) Degree of protection: IP 20

#### Services

	Part no.	Designation	Article	Description
с. С	S981001	CS10-S-110	Start-up support	Details: Performed at location of customer's choosing, duration: max. 10 hours. Conditions: Devices and connection cables are already mounted, price not including travel costs and, if applicable, accommodation expenses.
	S981005	CS10-T-110	Product training	Details: Location and content to be agreed upon, duration: max. 10 hours. Conditions: Price not including travel costs and, if applicable, accommodation expenses.

### Accessories





♦ A list with all available accessories can be found on the Leuze website in the Download tab of the article detailed page.