

Technical data sheet Diffuse sensor with background suppression Part no.: 50148009

HT5B/PX-200-M12



Leuze electronic GmbH + Co. KG The Sensor People In der Braike 1, D-73277 Owen/Germany Phone: +49 7021 573-0 • Fax: +49 7021 573-199 eng • 2025-04-06

info@leuze.com • www.leuze.com changes

We reserve the right to make technical

5B

Diffuse reflection principle with back-

ground suppression

Technical data

Basic data

Series **Operating principle**

Optical data

Black-white error	< 15% up to 200 mm
Operating range	Guaranteed operating range
Operating range, white 90%	0.002 0.4 m
Operating range, gray 18%	0.005 0.3 m
Operating range, black 6%	0.01 0.2 m
Operating range limit	0.002 0.4 m
Operating range limit	Typical operating range
Adjustment range	20 400 mm
Beam path	Focused
Light source	LED, Red
Wavelength	645 nm
Transmitted-signal shape	Pulsed
LED group	Exempt group (in acc. with EN 62471)
Type of light spot geometry	Round
Focus	Fixed
Focal distance	200 mm

Electrical data

Protective circuit

Polarity reversal protection Short circuit protected

Performance data	
Supply voltage U _B	10 30 V, DC, Incl. residual ripple
Residual ripple	0 15 %, From U _B
Open-circuit current	0 15 mA

Outputs

Number of digital switching outputs 1 Piece(s)

Switching outputs Voltage type Switching current, max. Switching voltage

DC 50 mA high: ≥(U_B-2.5V) low: ≤ 2.5 V

Switching output 1 Switching element Switching principle

Transistor, PNP Dark switching (light switching by reversing polarity of $U_B)$

Time behavior

Switching frequency 1,000 Hz Response time 0.5 ms Readiness delay 300 ms

Connection 1	
Function	Signal OUT
	Voltage supply
Type of connection	Cable with connector
Cable length	200 mm
Sheathing material	PVC
Cable color	Black
Number of conductors	3 -wire
Wire cross section	0.14 mm ²
Thread size	M12
Туре	Male
Material	Plastic
No. of pins	4 -pin
Encoding	A-coded
-	
Mechanical data	
Dimension (W x H x L)	11 mm x 32.4 mm x 20 mm
Housing material	Plastic
Plastic housing	PC-ABS
Lens cover material	Plastic / PMMA
Net weight	40 g
Housing color	Black
	Red
Type of fastening	Red Two M3 threaded sleeves
Type of fastening	
Type of fastening Compatibility of materials	Two M3 threaded sleeves
	Two M3 threaded sleeves Via optional mounting device
Compatibility of materials Operation and display	Two M3 threaded sleeves Via optional mounting device ECOLAB
Compatibility of materials Operation and display Type of display	Two M3 threaded sleeves Via optional mounting device ECOLAB
Compatibility of materials Operation and display Type of display Number of LEDs	Two M3 threaded sleeves Via optional mounting device ECOLAB
Compatibility of materials Operation and display Type of display Number of LEDs Operational controls	Two M3 threaded sleeves Via optional mounting device ECOLAB LED 2 Piece(s) Multiturn potentiometer
Compatibility of materials Operation and display Type of display Number of LEDs	Two M3 threaded sleeves Via optional mounting device ECOLAB
Compatibility of materials Operation and display Type of display Number of LEDs Operational controls	Two M3 threaded sleeves Via optional mounting device ECOLAB LED 2 Piece(s) Multiturn potentiometer
Compatibility of materials Operation and display Type of display Number of LEDs Operational controls Function of the operational control Environmental data	Two M3 threaded sleeves Via optional mounting device ECOLAB LED 2 Piece(s) Multiturn potentiometer Range adjustment
Compatibility of materials Operation and display Type of display Number of LEDs Operational controls Function of the operational control Environmental data Ambient temperature, operation	Two M3 threaded sleeves Via optional mounting device ECOLAB LED 2 Piece(s) Multiturn potentiometer Range adjustment -40 60 °C
Compatibility of materials Operation and display Type of display Number of LEDs Operational controls Function of the operational control Environmental data	Two M3 threaded sleeves Via optional mounting device ECOLAB LED 2 Piece(s) Multiturn potentiometer Range adjustment
Compatibility of materials Operation and display Type of display Number of LEDs Operational controls Function of the operational control Environmental data Ambient temperature, operation	Two M3 threaded sleeves Via optional mounting device ECOLAB LED 2 Piece(s) Multiturn potentiometer Range adjustment -40 60 °C
Compatibility of materials Operation and display Type of display Number of LEDs Operational controls Function of the operational control Environmental data Ambient temperature, operation Ambient temperature, storage	Two M3 threaded sleeves Via optional mounting device ECOLAB LED 2 Piece(s) Multiturn potentiometer Range adjustment -40 60 °C
Compatibility of materials Operation and display Type of display Number of LEDs Operational controls Function of the operational control Environmental data Ambient temperature, operation Ambient temperature, storage Certifications	Two M3 threaded sleeves Via optional mounting device ECOLAB LED 2 Piece(s) Multiturn potentiometer Range adjustment -40 60 °C -40 70 °C
Compatibility of materials Operation and display Type of display Number of LEDs Operational controls Function of the operational control Environmental data Ambient temperature, operation Ambient temperature, storage Certifications Degree of protection	Two M3 threaded sleeves Via optional mounting device ECOLAB LED 2 Piece(s) Multiturn potentiometer Range adjustment -40 60 °C -40 70 °C IP 67
Compatibility of materials Operation and display Type of display Number of LEDs Operational controls Function of the operational control Environmental data Ambient temperature, operation Ambient temperature, storage Certifications Degree of protection Protection class	Two M3 threaded sleeves Via optional mounting device ECOLAB LED 2 Piece(s) Multiturn potentiometer Range adjustment -40 60 °C -40 70 °C IP 67 III
Compatibility of materials Operation and display Type of display Number of LEDs Operational controls Function of the operational control Environmental data Ambient temperature, operation Ambient temperature, storage Certifications Degree of protection Protection class Approvals	Two M3 threaded sleeves Via optional mounting device ECOLAB LED 2 Piece(s) Multiturn potentiometer Range adjustment -40 60 °C -40 70 °C IP 67 III c UL US
Compatibility of materials Operation and display Type of display Number of LEDs Operational controls Function of the operational control Environmental data Ambient temperature, operation Ambient temperature, storage Certifications Degree of protection Protection class Approvals	Two M3 threaded sleeves Via optional mounting device ECOLAB LED 2 Piece(s) Multiturn potentiometer Range adjustment -40 60 °C -40 70 °C IP 67 III c UL US

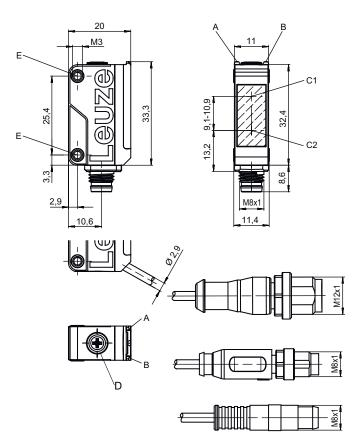
Leuze

Technical data

Customs tariff number	85365019
ECLASS 5.1.4	27270904
ECLASS 8.0	27270904
ECLASS 9.0	27270904
ECLASS 10.0	27270904
ECLASS 11.0	27270904
ECLASS 12.0	27270903
ECLASS 13.0	27270903
ECLASS 14.0	27270903
ECLASS 15.0	27270903
ETIM 5.0	EC002719
ETIM 6.0	EC002719
ETIM 7.0	EC002719
ETIM 8.0	EC002719
ETIM 9.0	EC002719
ETIM 10.0	EC002719

Dimensioned drawings

All dimensions in millimeters



- A Green LED
- B Yellow LED
- C1 Receiver
- C2 Transmitter
- D Range adjustment
- E Threaded sleeve



Electrical connection

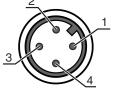
Leuze

Connection 1

Function	Signal OUT
	Voltage supply
Type of connection	Cable with connector
Cable length	200 mm
Sheathing material	PVC
Cable color	Black
Number of conductors	3 -wire
Wire cross section	0.14 mm ²
Thread size	M12
Туре	Male
Material	Plastic
No. of pins	4 -pin
Encoding	A-coded

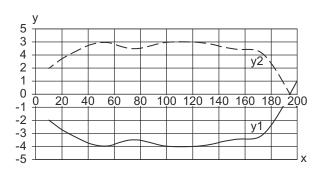
Pin Pin assignment

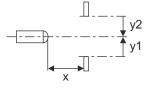
1	V+		
2	n.c.		
3	GND		
4	OUT 1		



Diagrams

Typ. response behavior at 90% diffuse reflection (focusing distance 200 mm)





x Range [mm]

y Misalignment [mm]

Diagrams

Typ. response behavior at 90% diffuse reflection (focusing distance 400 mm)

Range [mm]

Range [mm]

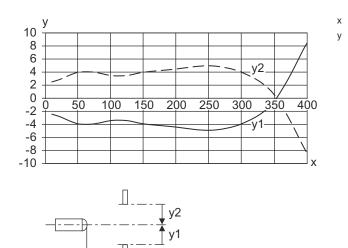
White 90%

Gray 18%

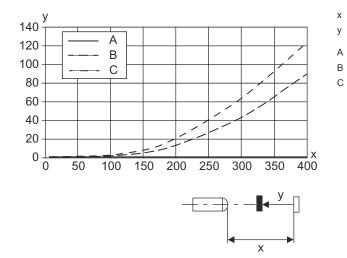
Black 6%

Reduction of range [mm]

Misalignment [mm]



Typ. black/white behavior



Operation and display

LED	Display	Meaning
1	Yellow, continuous light	Object detected
2	Green, continuous light	Operational readiness

Part number code

Part designation: AAA5B D-E.FF/GG.HH-JJ

AAA5B

Operating principle / construction LS5B: Throughbeam photoelectric sensor transmitter

LE5B: Throughbeam photoelectric sensor receiver

PRK5B: Retro-reflective photoelectric sensor with polarization filter

HT5B: Diffuse reflection sensor with background suppression

ET5B: Energetic diffuse reflection sensor

Leuze

Part number code



D	Light type n/a: red light I: infrared light
E	Preset range (optional) n/a: operating range acc. to data sheet xxxF: Preset range [mm]
FF	Equipment 1: 270° potentiometer D: Detection of stretch-wrapped objects M: Detection of semi-transparent media and transparent films XL: Extra long light spot n/a with retro-reflective photoelectric sensors (PRK): operating range not adjustable n/a with ET / HT: range adjustable via 8-turn potentiometer
GG	Switching output / Function 2: NPN transistor output, light switching N: NPN transistor output, dark switching 4: PNP transistor output, light switching P: PNP transistor output, dark switching 9: deactivation input (deactivation with high signal) X: pin not used
нн	Electrical connection n/a: cable, standard length 2000 mm, 3-wire M8: M8 connector, 4-pin (plug) 200-M12: cable, length 200 mm with M12 connector, 4-pin, axial (plug) 200-M8: cable, length 200 mm with M8 connector, 4-pin, axial (plug) 200-M8.3: cable, length 200 mm with M8 connector, 3-pin, axial (plug) 200-M8.1: Cable, length 200 mm with snap-in M8 connector, 4-pin (plug) M8.3: M8 connector, 3-pin (plug)
JJ	Version Y1: mounting holes without threaded sleeve
	Note
	S A list with all available device types can be found on the Leuze website at www.leuze.com.

Notes

Observe intended use!
 This product is not a safety sensor and is not intended as personnel protection. The product may only be put into operation by competent persons. Only use the product in accordance with its intended use.

	For UL applications:
6	 Only for use in "class 2" circuits These proximity switches shall be used with UL Listed Cable assemblies rated 30V, 0.5A min, in the field installation, or equivalent (categories: CYJV/ CYJV7 or PVVA/PVVA7)

Further information



- Typ. operating range limit/adjustment range: max. achievable operating range/adjustment range for light objects (white 90%)
- Operating range: recommended operating range for objects with different diffuse reflection
- Light source: Average life expectancy 100,000 h at an ambient temperature of 25 °C
- · Response time: For short decay times, an ohmic load of approx. 5 kOhm is recommended

Accessories

Connection technology - Connection cables

 Part no.	Designation	Article	Description
50130652	KD U-M12-4A-V1- 050	Connection cable	Connection 1: Connector, M12, Axial, Female, A-coded, 4 -pin Connector, LED: No Connection 2: Open end Shielded: No Cable length: 5.000 mm Sheathing material: PVC
50130690	KD U-M12-4W-V1- 050	Connection cable	Connection 1: Connector, M12, Angled, Female, A-coded, 4 -pin Connector, LED: No Connection 2: Open end Shielded: No Cable length: 5.000 mm Sheathing material: PVC

Mounting technology - Mounting brackets

	Part no.	Designation	Article	Description
5.	50118542	BT 200M.5	Mounting bracket	Design of mounting device: Angle, L-shape Fastening, at system: Through-hole mounting Mounting bracket, at device: Screw type, Suited for M3 screws Type of mounting device: Adjustable Material: Stainless steel
	50124651	BT 205M-10SET	Mounting device set	Design of mounting device: Angle, L-shape Fastening, at system: Through-hole mounting Mounting bracket, at device: Screw type Type of mounting device: Rigid Material: Metal

Mounting technology - Rod mounts

	Part no.	Designation	Article	Description
a a	50117829	BTP 200M-D12	Mounting system	Design of mounting device: Protection hood Fastening, at system: For 12 mm rod Mounting bracket, at device: Screw type Type of mounting device: Clampable, Adjustable, Turning, 360° Material: Metal

Accessories

Leuze

 Part no.	Designation	Article	Description
50117255	BTU 200M-D12	Mounting system	Design of mounting device: Mounting system Fastening, at system: For 12 mm rod, Sheet-metal mounting Mounting bracket, at device: Screw type, Suited for M3 screws Type of mounting device: Clampable, Adjustable, Turning, 360° Material: Metal

	Note
6	^t A list with all available accessories can be found on the Leuze website in the Download tab of the article detailed page.

 Leuze electronic GmbH + Co. KG
 info@leuze.com • www.leuze.com
 We reserve the right to make technical changes

 The Sensor People
 In der Braike 1, D-73277 Owen/Germany
 Phone: +49 7021 573-0 • Fax: +49 7021 573-199
 eng • 2025-04-06