

Technical data sheet Light curtain receiver Part no.: 50123388 CML730i-R05-2880.R/D3-M12



Leuze electronic GmbH + Co. KG

We reserve the right to make technical info@leuze.com • www.leuze.com changes
 The Sensor People
 In der Braike 1, D-73277 Owen/Germany
 Phone: +49 7021 573-0 • Fax: +49 7021 573-199
 eng • 2025-04-04

Technical data

Leuze

Basic data

| Basic data | |
|-------------------------------------|---|
| Series | 730 |
| Operating principle | Throughbeam principle |
| Device type | Receiver |
| Contains | Accessories for the use of the BT-2R1 |
| Application | Detection of transparent objects |
| | Object measurement |
| Special version | |
| Special version | Crossed-beam scanning |
| | Diagonal-beam scanning |
| | Parallel-beam scanning |
| Optical data | |
| Operating range | 0.1 4.5 m |
| Operating range | Guaranteed operating range |
| Operating range, transparent media | 0.1 1.75 m |
| Operating range limit | 0.1 6 m |
| Operating range limit | Typical operating range |
| Measurement field length | 2,880 mm |
| Number of beams | 576 Piece(s) |
| Beam spacing | 5 mm |
| Measurement data | |
| Minimum object diameter | 10 mm |
| Electrical data | |
| Protective circuit | Polarity reversal protection |
| | Short circuit protected |
| | Transient protection |
| | |
| Performance data | |
| Supply voltage U _B | 18 30 V, DC |
| Residual ripple | 0 15 %, From U _B |
| Open-circuit current | 0 600 mA, The specified values refer to the entire package consisting of trans mitter and receiver. |
| | |
| Inputs/outputs selectable | |
| Number of inputs/outputs selectable | 2 Piece(s) |
| Туре | Inputs/outputs selectable |
| Voltage type, outputs | DC |
| Switching voltage, outputs | Typ. U _B / 0 V |
| Switching voltage, inputs | high: ≥6V |
| | low: $\leq 4 \text{ V}$ |
| Input/output 1 | |
| Time behavior | |
| Cycle time | 5.91 ms |
| Response time per beam | 10 µs |
| Interface | |
| | RS 485 Modbus |
| Type | |
| Туре | |
| RS 485 | December |
| | Process |
| RS 485 | Process |

| | IO-Link | |
|----|----------------------------------|--|
| | Function | Configuration via software |
| | | Service |
| С | onnection | |
| N | umber of connections | 2 Piece(s) |
| PI | ug outlet | Rear side |
| | | |
| | Connection 1 | Operation interfaces |
| | Function | Configuration interface Connection to transmitter |
| | | Signal IN |
| | | Signal OUT |
| | | Voltage supply |
| | Type of connection | Connector |
| | Thread size | M12 |
| | Туре | Male |
| | Material | Metal |
| | No. of pins | 8 -pin |
| | Encoding | A-coded |
| | | |
| | Connection 2 | DUCIN |
| | Function | BUS IN |
| | Type of connection | BUS OUT Connector |
| | Thread size | M12 |
| | Туре | Female |
| | Material | Metal |
| | No. of pins | 5 -pin |
| | Encoding | B-coded |
| | Ū. | |
| Μ | echanical data | |
| D | esign | Cubic |
| Di | mension (W x H x L) | 29 mm x 35.4 mm x 2,903 mm |
| He | ousing material | Metal |
| | etal housing | Aluminum |
| | ens cover material | Plastic |
| | et weight | 2,950 g |
| | ousing color /pe of fastening | Silver Groove mounting |
| IJ | he of lastening | Via optional mounting device |
| | | via optional mounting device |
| 0 | peration and display | |
| τv | vpe of display | LED |
| - | | OLED display |
| N | umber of LEDs | 2 Piece(s) |
| Ту | pe of configuration | Software |
| | | Teach-in |
| 0 | perational controls | Membrane keyboard |
| E | nvironmental data | |
| _ | | |
| | mbient temperature, operation | -30 60 °C |
| A | mbient temperature, storage | -40 70 °C |
| С | ertifications | |
| D | egree of protection | IP 65 |
| | otection class | III |
| | oprovals | c UL US |
| St | andards applied | IEC 60947-5-2 |
| | | |
| | | |

Technical data

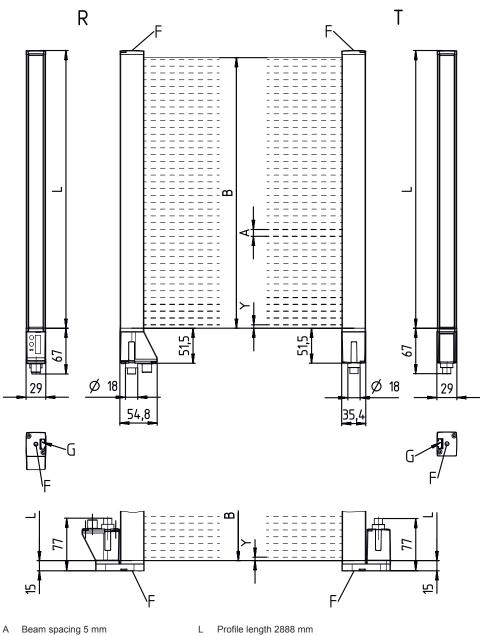
| Customs tariff number | 90314990 |
|-----------------------|----------|
| ECLASS 5.1.4 | 27270910 |
| ECLASS 8.0 | 27270910 |
| ECLASS 9.0 | 27270910 |
| ECLASS 10.0 | 27270910 |
| ECLASS 11.0 | 27270910 |
| ECLASS 12.0 | 27270910 |
| ECLASS 13.0 | 27270910 |
| ECLASS 14.0 | 27270910 |
| ECLASS 15.0 | 27270910 |
| ETIM 5.0 | EC002549 |
| ETIM 6.0 | EC002549 |
| ETIM 7.0 | EC002549 |
| ETIM 8.0 | EC002549 |
| ETIM 9.0 | EC002549 |
| ETIM 10.0 | EC002549 |

Leuze electronic GmbH + Co. KG info@leuze.com • www.leuze.com We reserve the right to make technical changes The Sensor People In der Braike 1, D-73277 Owen/Germany Phone: +49 7021 573-0 • Fax: +49 7021 573-199 eng • 2025-04-04

Leuze

Dimensioned drawings

All dimensions in millimeters



- Beam spacing 5 mm А
- В Measurement field length 2880 mm
- F M6 thread G Fastening groove
- R Receiver Υ

Т

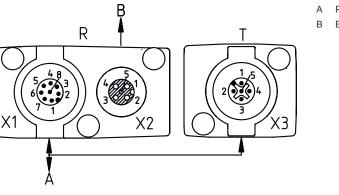
2.5 mm

Transmitter

Leuze

Dimensioned drawings





A PWR / SW IN / OUTB BUS IN / OUT

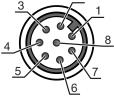
Electrical connection

Connection 1

| Function | Configuration interface |
|--------------------|---------------------------|
| | Connection to transmitter |
| | Signal IN |
| | Signal OUT |
| | Voltage supply |
| Type of connection | Connector |
| Thread size | M12 |
| Туре | Male |
| Material | Metal |
| No. of pins | 8 -pin |
| Encoding | A-coded |

Pin Pin assignment

| 1 | V+ | | |
|---|------------|--|--|
| 2 | I/O 1 | | |
| 3 | GND | | |
| 4 | IO-Link | | |
| 5 | I/O 2 | | |
| 6 | RS 485 Tx+ | | |
| 7 | RS 485 Tx+ | | |
| 8 | FE/SHIELD | | |
| | | | |



Connection 2

| Function | BUS IN |
|--------------------|-----------|
| | BUS OUT |
| Type of connection | Connector |
| Thread size | M12 |
| Туре | Female |
| Material | Metal |
| No. of pins | 5 -pin |
| Encoding | B-coded |

Electrical connection

Pin

1 2

3

4

5

Pin assignment V+ Tx PB GND Tx+ FE/SHIELD



| LED | Display | Meaning |
|-----|--------------------------|--|
| 1 | Green, continuous light | Operational readiness |
| | Green, flashing | Teach / error |
| 2 | Yellow, continuous light | Light path free, with function reserve |
| | Yellow, flashing | No function reserve |
| | Off | Object detected |

Suitable transmitters

| Part no. | Designation | Article | Description |
|--------------|----------------------------|------------------------------|---|
| 50118947 | CML730i-T05- 2880.R-M12 | Light curtain transmitter | Operating range: 0.1 4 m Connection: Connector, M12, Rear side, 5 -pin |

Part number code

Part designation: CML7XXi-YZZ-AAAA.BCCCDDD-EEEFFF

| CML | Operating principle Measuring light curtain |
|------|---|
| 7XXi | Series 720i: 720i series 730i: 730i series |
| Y | Device type T: transmitter R: receiver |
| 22 | Beam spacing 05: 5 mm 10: 10 mm 20: 20 mm 40: 40 mm |
| AAAA | Measurement field length [mm], dependent on beam spacing |
| В | Equipment A: Axial connector outlet R: Rear connector outlet |
| ccc | Interface L: IO-Link /CN: CANopen /PB: PROFIBUS /PN: PROFINET /CV: Analog current and voltage output /D3: RS 485 Modbus |



Part number code



| DDD | Special equipment -PS: Power Setting |
|-----|--|
| EEE | Electrical connection M12: M12 connector |
| FFF | -EX: Explosion protection |
| | Note |
| A | ∜ A list with all available device types can be found on the Leuze website at www.leuze.com. |

Notes

| Observe intended use! |
|--|
| this product is not a safety sensor and is not intended as personnel protection. the product may only be put into operation by competent persons. the product in accordance with its intended use. |



For UL applications:

 For UL applications, use is only permitted in Class 2 circuits in accordance with the NEC (National Electric Code).
 These proximity switches shall be used with UL Listed Cable assemblies rated 30V, 0.5A min, in the field installation, or equivalent (categories: CYJV/ CYJV7 or PVVA/PVVA7)

Accessories

Connection technology - Connection cables

| Part no. | Designation | Article | Description |
|--------------|------------------------|------------------|---|
| 50132079 | KD U-M12-5A-V1- 050 | Connection cable | Connection 1: Connector, M12, Axial, Female, A-coded, 5 -pin Connector, LED: No Connection 2: Open end Shielded: No Cable length: 5.000 mm Sheathing material: PVC |

Connection technology - Y distribution cables

| | Part no. | Designation | Article | Description |
|--|----------|-----------------------------|-----------------------|--|
| | 50118183 | K-Y1 M12A-5m- M12A-S-PUR | Interconnection cable | Connection 1: Connector, M12, Axial, Female, A-coded, 5 -pin Connection 2: Connector, M12, Axial, Male, A-coded, 5 -pin Connection 3: Connector, M12, Axial, Female, A-coded, 8 -pin Shielded: Yes Cable length fork 1: 5,000 mm Cable length fork 2: 150 mm Sheathing material: PUR |

Leuze

Accessories

Mounting technology - Mounting brackets

| Part no. | Designation | Article | Description |
|--------------|----------------|---------------------|---|
| 50142900 | BT 700M.5-2SET | Mounting device set | Design of mounting device: Bracket mounting Fastening, at system: Through-hole mounting, T slotted hole Mounting bracket, at device: Screw type, Sliding block Type of mounting device: Rigid Material: Steel |

Mounting technology - Swivel mounts

| | Part no. | Designation | Article | Description |
|-----|----------|-------------|----------------------|---|
| RR. | 429029 | BT-2RG | Mounting bracket set | Fastening, at system: Through-hole mounting Mounting bracket, at device: Clampable Type of mounting device: Turning, 360° Material: Metal, Plastic |

Services

| | Part no. | Designation | Article | Description |
|------|----------|-------------|------------------|--|
| y, U | S981001 | CS10-S-110 | Start-up support | Details: Performed at location of customer's choosing, duration: max. 10 hours. Conditions: Devices and connection cables are already mounted, price not including travel costs and, if applicable, accommodation expenses. |
| | S981005 | CS10-T-110 | Product training | Details: Location and content to be agreed upon, duration: max. 10 hours. Conditions: Price not including travel costs and, if applicable, accommodation expenses. |

Note

A list with all available accessories can be found on the Leuze website in the Download tab of the article detailed page.