


Technical data sheet Light curtain receiver Part no.: 50123175 CML730i-R10-320.A/PB-M12



 Leuze electronic GmbH + Co. KG
 info@leuze.com • www.leuze.com
 www.leuze.com

 The Sensor People
 In der Braike 1, D-73277 Owen/Germany
 Phone: +49 7021 573-0 • Fax: +49 7021 573-199
 eng • 2024-06-21

1/8

Technical data

Leuze

Basic data Series 730 **Operating principle** Throughbeam principle Device type Receiver Contains 2x BT-NC sliding block Application Detection of transparent objects Object measurement **Special version** Special version Crossed-beam scanning Diagonal-beam scanning Parallel-beam scanning **Optical data** Operating range 0.3 ... 9.5 m **Operating range** Guaranteed operating range Operating range, transparent media 0.3 ... 3.5 m **Operating range limit** 0.2 ... 12 m Operating range limit Typical operating range Measurement field length 320 mm Number of beams 32 Piece(s) Beam spacing 10 mm **Measurement data** Minimum object diameter 20 mm **Electrical data** Protective circuit Polarity reversal protection Short circuit protected Transient protection Performance data Supply voltage U_B 18 ... 30 V, DC 0 ... 15 %, From U_B **Residual ripple** 0 ... 165 mA, The specified values refer **Open-circuit current** to the entire package consisting of transmitter and receiver. Inputs/outputs selectable Output current, max. 100 mA Input resistance 6,000 Ω Number of inputs/outputs selectable 2 Piece(s) Туре Inputs/outputs selectable Voltage type, outputs DC Switching voltage, outputs Typ. U_B / 0 V Voltage type, inputs DC Switching voltage, inputs high: ≥6V low: $\leq 4 \text{ V}$ Input/output 1 Activation/disable delay 1 ms Time behavior Cycle time 1 ms Response time per beam 10 µs Interface

Туре

PROFIBUS DP

F	unction	Process
ser	vice interface	
Гур	e	IO-Link
	O-Link unction	Configuration via software
Г	uncuon	Service
		Gervice
Cor	nnection	
	nber of connections	2 Piece(s)
Plug	g outlet	Axial
С	Connection 1	
F	unction	Configuration interface
		Connection to transmitter
		Signal IN
		Signal OUT
		Voltage supply
Т	ype of connection	
	hread size	M12
	ype Istarial	Male
	laterial	Metal
	lo. of pins	8 -pin
E	ncoding	A-coded
C	Connection 2	
	unction	BUS IN
		BUS OUT
Т	ype of connection	Connector
	hread size	M12
	ype	Female
	laterial	Metal
	lo. of pins	5 -pin
	incoding	B-coded
	-	
Ne	chanical data	
	ign	Cubic
	ension (W x H x L)	29 mm x 35.4 mm x 395 mm
	ising material	Metal
Met	al housing	Aluminum
Len	s cover material	Plastic
Net	weight	550 g
Hou	ising color	Silver
Тур	e of fastening	Groove mounting
		Via optional mounting device
Оре	eration and display	
-	e of display	LED
· 7 P	alopiaj	OLED display
Nun	nber of LEDs	2 Piece(s)
	e of configuration	Software
• 7 P	voinigalation	Teach-in
Ope	erational controls	Membrane keyboard
-		, ,
En	vironmental data	
Aml	bient temperature, operation	-30 60 °C
	bient temperature, storage	-40 70 °C

Technical data

Certifications

Degree of protection	IP 65
Protection class	III
Certifications	c UL US
Standards applied	IEC 60947-5-2

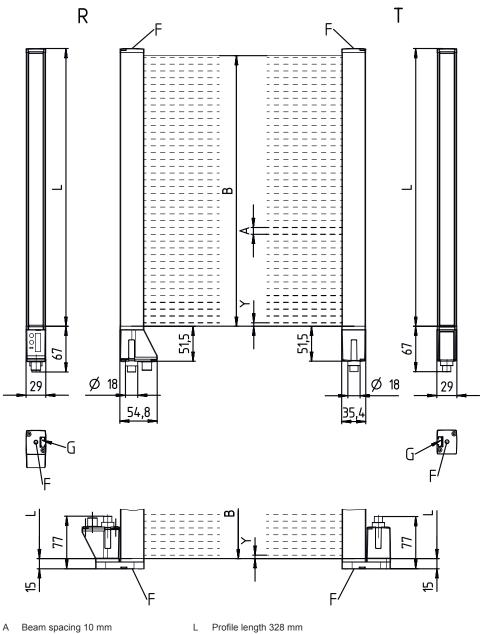
Classification

Customs tariff number	90314990
ECLASS 5.1.4	27270910
ECLASS 8.0	27270910
ECLASS 9.0	27270910
ECLASS 10.0	27270910
ECLASS 11.0	27270910
ECLASS 12.0	27270910
ECLASS 13.0	27270910
ECLASS 14.0	27270910
ETIM 5.0	EC002549
ETIM 6.0	EC002549
ETIM 7.0	EC002549
ETIM 8.0	EC002549
ETIM 9.0	EC002549

Leuze

Dimensioned drawings

All dimensions in millimeters



В

Fastening groove

- Measurement field length 320 mm
- F M6 thread

G

R Receiver

Т

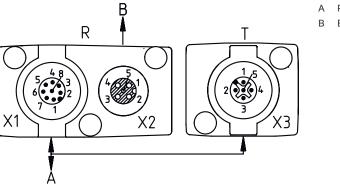
Υ 5 mm

Transmitter

Leuze

Dimensioned drawings





PWR / SW IN / OUT BUS IN / OUT

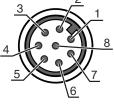
Electrical connection

Connection 1

Function	Configuration interface
	Connection to transmitter
	Signal IN
	Signal OUT
	Voltage supply
Type of connection	Connector
Thread size	M12
Туре	Male
Material	Metal
No. of pins	8 -pin
Encoding	A-coded

Pin **Pin assignment**

1	V+		
2	I/O 1		
3	GND		
4	IO-Link		
5	I/O 2		
6	RS 485 Tx+		
7	RS 485 Tx+		
8	FE/SHIELD		



Connection 2

Function	BUS IN
	BUSOUT
Type of connection	Connector
Thread size	M12
Туре	Female
Material	Metal
No. of pins	5 -pin
Encoding	B-coded

Electrical connection

Pin Pin assignment 1 V+ 2 Tx 3 PB GND 4 Tx+ 5 FE/SHIELD



LED	Display	Meaning
1	Green, continuous light	Operational readiness
	Green, flashing	Teach / error
2	Yellow, continuous light	Light path free, with function reserve
	Yellow, flashing	No function reserve
	Off	Object detected

Suitable transmitters

 Part no.	Designation	Article	Description
50118614	CML730i-T10-320.A- M12	Light curtain transmitter	Operating range: 0.3 9.5 m Connection: Connector, M12, Axial, 5 -pin

Part number code

Part designation: CML7XXi-YZZ-AAAA.BCCCDDD-EEEFFF

CML	Operating principle Measuring light curtain
7XXi	Series 720i: 720i series 730i: 730i series
Y	Device type T: transmitter R: receiver
22	Beam spacing 05: 5 mm 10: 10 mm 20: 20 mm 40: 40 mm
AAAA	Measurement field length [mm], dependent on beam spacing
В	Equipment A: Axial connector outlet R: Rear connector outlet
ccc	Interface L: IO-Link /CN: CANopen /PB: PROFIBUS /PN: PROFINET /CV: Analog current and voltage output /D3: RS 485 Modbus



Part number code



DDD	Special equipment -PS: Power Setting
EEE	Electrical connection M12: M12 connector
FFF	-EX: Explosion protection
	Note
A	S A list with all available device types can be found on the Leuze website at www.leuze.com.

Notes

Observe intended use!
 This product is not a safety sensor and is not intended as personnel protection. The product may only be put into operation by competent persons. Only use the product in accordance with its intended use.



For UL applications:

 For UL applications, use is only permitted in Class 2 circuits in accordance with the NEC (National Electric Code).
 These proximity switches shall be used with UL Listed Cable assemblies rated 30V, 0.5A min, in the field installation, or equivalent (categories: CYJV/ CYJV7 or PVVA/PVVA7)

Accessories

Connection technology - Connection cables

 Part no.	Designation	Article	Description
50132079	KD U-M12-5A-V1- 050	Connection cable	Connection 1: Connector, M12, Axial, Female, A-coded, 5 -pin Connector, LED: No Connection 2: Open end Shielded: No Cable length: 5.000 mm Sheathing material: PVC

Connection technology - Y distribution cables

	Part no.	Designation	Article	Description
	50118183	K-Y1 M12A-5m- M12A-S-PUR	Interconnection cable	Connection 1: Connector, M12, Axial, Female, A-coded, 5 -pin Connection 2: Connector, M12, Axial, Male, A-coded, 5 -pin Connection 3: Connector, M12, Axial, Female, A-coded, 8 -pin Shielded: Yes Cable length fork 1: 5,000 mm Cable length fork 2: 150 mm Sheathing material: PUR

Accessories

Leuze

Mounting technology - Mounting brackets

 Part no.	Designation	Article	Description
 50142900	BT 700M.5-2SET	Mounting device set	Design of mounting device: Bracket mounting Fastening, at system: Through-hole mounting, T slotted hole Mounting bracket, at device: Screw type, Sliding block Type of mounting device: Rigid Material: Steel

Configuration devices

	Part no.	Designation	Article	Description
165	50121098	SET MD12-US2-IL1.1 + Zub.	Diagnostics set	Interface: USB Connections: 2 Piece(s) Degree of protection: IP 20

Services

 Part no.	Designation	Article	Description
S981001	CS10-S-110	Start-up support	Details: Performed at location of customer's choosing, duration: max. 10 hours. Conditions: Devices and connection cables are already mounted, price not including travel costs and, if applicable, accommodation expenses.
S981005	CS10-T-110	Product training	Details: Location and content to be agreed upon, duration: max. 10 hours. Conditions: Price not including travel costs and, if applicable, accommodation expenses.

Note

以 A list with all available accessories can be found on the Leuze website in the Download tab of the article detailed page.