

Technical data sheet Light curtain receiver Part no.: 50131952 CML720i-R20-1270.A/PN-M12



1/9

Leuze electronic GmbH + Co. KG
 The Sensor People
 In der Braike 1, D-73277 Owen/Germany
 Phone: +49 7021 573-0 • Fax: +49 7021 573-199
 eng • 2025-04-05

info@leuze.com • www.leuze.com changes

We reserve the right to make technical

Technical data

Leuze

Series	720
Operating principle	Throughbeam principle
Device type	Receiver
Contains	2x BT-NC sliding block
Application	Object measurement
Special version	
Special version	Crossed-beam scanning
	Diagonal-beam scanning
	Parallel-beam scanning
Optical data	
Dperating range	0.3 7 m
Operating range	Guaranteed operating range
Operating range limit	0.2 9 m
Operating range limit	Typical operating range
Veasurement field length	1.270 mm
Number of beams	64 Piece(s)
Beam spacing	20 mm
leasurement data	
Minimum object diameter	30 mm
Electrical data	
Protective circuit	Polarity reversal protection
	Short circuit protected
	Transient protection
Performance data	
Supply voltage U _B	18 30 V, DC
Residual ripple	0 15 %, From U _B
Open-circuit current	0 270 mA, The specified values refer to the entire package consisting of trans mitter and receiver.
Inputs/outputs selectable	
Output current, max.	100 mA
Input resistance	6,000 Ω
Number of inputs/outputs selectable	2 Piece(c)
Туре	Inputs/outputs selectable
Type Voltage type, outputs	Inputs/outputs selectable DC
Type Voltage type, outputs Switching voltage, outputs	Inputs/outputs selectable DC Typ. U _B / 0 V
Type Voltage type, outputs Switching voltage, outputs Voltage type, inputs	Inputs/outputs selectable DC Typ. U _B / 0 V DC
Type Voltage type, outputs Switching voltage, outputs	Inputs/outputs selectable DC Typ. U _B / 0 V DC high: ≥6V
Type Voltage type, outputs Switching voltage, outputs Voltage type, inputs	Inputs/outputs selectable DC Typ. U _B / 0 V DC
Type Voltage type, outputs Switching voltage, outputs Voltage type, inputs Switching voltage, inputs	Inputs/outputs selectable DC Typ. U _B / 0 V DC high: ≥6V
Type Voltage type, outputs Switching voltage, outputs Voltage type, inputs	Inputs/outputs selectable DC Typ. U _B / 0 V DC high: ≥6V
Type Voltage type, outputs Switching voltage, outputs Voltage type, inputs Switching voltage, inputs Input/output 1 Activation/disable delay	Inputs/outputs selectable DC Typ. U _B / 0 V DC high: ≥6V Iow: ≤ 4 V
Type Voltage type, outputs Switching voltage, outputs Voltage type, inputs Switching voltage, inputs Input/output 1 Activation/disable delay	Inputs/outputs selectable DC Typ. U _B / 0 V DC high: ≥6V Iow: ≤ 4 V
Type Voltage type, outputs Switching voltage, outputs Voltage type, inputs Switching voltage, inputs Input/output 1 Activation/disable delay Time behavior Readiness delay	Inputs/outputs selectable DC Typ. U _B / 0 V DC high: ≥6V Iow: ≤ 4 V 1 ms 1,500 ms
Type Voltage type, outputs Switching voltage, outputs Voltage type, inputs Switching voltage, inputs Input/output 1 Activation/disable delay Time behavior Readiness delay Cycle time	Inputs/outputs selectable DC Typ. $U_B / 0 V$ DC high: $\geq 6V$ low: $\leq 4 V$ 1 ms
Type Voltage type, outputs Switching voltage, outputs Voltage type, inputs Switching voltage, inputs	Inputs/outputs selectable DC Typ. U _B / 0 V DC high: ≥6V Iow: ≤ 4 V 1 ms 1,500 ms
Type Voltage type, outputs Switching voltage, outputs Voltage type, inputs Switching voltage, inputs Input/output 1 Activation/disable delay Fime behavior Readiness delay Cycle time	Inputs/outputs selectable DC Typ. U _B / 0 V DC high: ≥6V low: ≤ 4 V 1 ms 1,500 ms 2.32 ms

PROFINET	
Function	Process
Conformance class	B
Protocol	PROFINET RT
Switch functionality	Integrated
Transmission speed	10 Mbit/s 100 Mbit/s
Service interface	
Гуре	IO-Link
IO-Link Function	Configuration via software
Tunction	Service
	Octivice
Connection	
Number of connections	3 Piece(s)
Plug outlet	Axial
Connection 1	
Function	Configuration interface
	Connection to transmitter
	Signal IN
	Signal OUT
	Voltage supply
Type of connection	Connector
Thread size	M12
Туре	Male
Material	Metal
No. of pins	8 -pin
Encoding	A-coded
Connection 2	
Connection 2 Function	BUS IN
Type of connection	Connector
Thread size	M12
Туре	Female
Material	Metal
No. of pins	4 -pin
Encoding	D-coded
Encouning	D-coded
Connection 3	
Function	BUS OUT
Type of connection	Connector
Thread size	M12
Туре	Female
Material	Metal
No. of pins	4 -pin
Encoding	D-coded
Mechanical data	
Design	Cubic
Dimension (W x H x L)	29 mm x 35.4 mm x 1,355 mm
lousing material	Metal
Metal housing	Aluminum
ens cover material	Plastic
Net weight	1,450 g
Housing color	Silver
Type of fastening	Groove mounting
spe of lastening	g

Technical data

Leuze

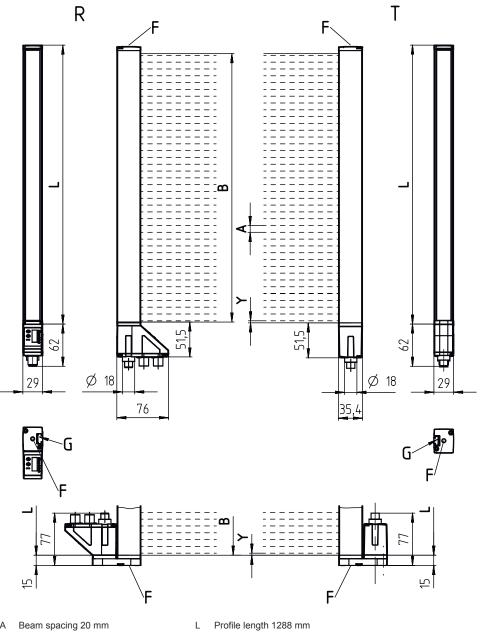
Operation and display

Type of display	LED
	OLED display
Number of LEDs	4 Piece(s)
Type of configuration	Software
	Teach-in
Operational controls	Membrane keyboard
En de martel dete	
Environmental data	
Ambient temperature, operation	-30 60 °C
Ambient temperature, storage	-40 70 °C
Certifications	
Degree of protection	IP 65
Protection class	III
Ammrovala	c UL US
Approvals	
Standards applied	IEC 60947-5-2

Classification	
Classification	
Customs tariff number	90314990
ECLASS 5.1.4	27270910
ECLASS 8.0	27270910
ECLASS 9.0	27270910
ECLASS 10.0	27270910
ECLASS 11.0	27270910
ECLASS 12.0	27270910
ECLASS 13.0	27270910
ECLASS 14.0	27270910
ECLASS 15.0	27270910
ETIM 5.0	EC002549
ETIM 6.0	EC002549
ETIM 7.0	EC002549
ETIM 8.0	EC002549
ETIM 9.0	EC002549
ETIM 10.0	EC002549

Dimensioned drawings

All dimensions in millimeters



- Beam spacing 20 mm А
- В Measurement field length 1270 mm
- F M6 thread G
 - Fastening groove
- Т
 - Transmitter
- R Receiver
- 5 mm Υ

Leuze

Dimensioned drawings

	В	С		А	PWR/SW
R	¥	4	т	В	BUS IN
X			X3	С	BUS OUT
4			4		
Ă					

W IN / OUT

Electrical connection Connection 1

Function	Configuration interface
	Connection to transmitter
	Signal IN
	Signal OUT
	Voltage supply
Type of connection	Connector
Thread size	M12
Туре	Male
Material	Metal
No. of pins	8 -pin
Encoding	A-coded

X1

Pin Pin assignment

1	V+	
2	I/O 1	
3	GND	
4	IO-Link	
5	I/O 2	
6	RS 485 Tx+	
7	RS 485 Tx+	
8	FE/SHIELD	

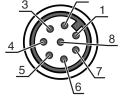
X2A

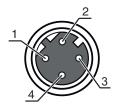
Connection 2

Function	BUS IN
Type of connection	Connector
Thread size	M12
Туре	Female
Material	Metal
No. of pins	4 -pin
Encoding	D-coded

Pin Pin assignment

1	TD0+
2	RD0+
3	TD0-
4	RD0-







Electrical connection

Connection 3

Function	BUS OUT
Type of connection	Connector
Thread size	M12
Туре	Female
Material	Metal
No. of pins	4 -pin
Encoding	D-coded

Pin	Pin assignment
1	TD0+
2	RD0+
3	TD0-
4	RD0-

Operation and display

LED	Display	Meaning
1	Green, continuous light	Operational readiness
	Green, flashing	Teach / error
2	Yellow, continuous light	Light path free, with function reserve
	Yellow, flashing	No function reserve
	Off	Object detected
3	Green, continuous light (at the X2A / X2B connector)	Link
4	Yellow, continuous light (at the X2A / X2B connector)	Activity
+	renow, continuous light (at the X2/17/X2D connector)	Activity

Suitable transmitters

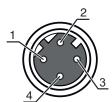
Part no.	Designation	Article	Description
50119430	CML720i-T20-	Light curtain	Operating range: 0.3 7 m
	1270.A-M12	transmitter	Connection: Connector, M12, Axial, 5 -pin

Part number code

Part designation: CML7XXi-YZZ-AAAA.BCCCDDD-EEEFFF

CML	Operating principle Measuring light curtain
7XXi	Series 720i: 720i series 730i: 730i series
Y	Device type T: transmitter R: receiver
22	Beam spacing 05: 5 mm 10: 10 mm 20: 20 mm 40: 40 mm
AAAA	Measurement field length [mm], dependent on beam spacing
В	Equipment A: Axial connector outlet R: Rear connector outlet





X2B

Part number code



ccc	Interface L: IO-Link //N: CANopen //PB: PROFIBUS //PN: PROFINET CV: Analog current and voltage output			
	/D3: RS 485 Modbus			
DDD	Special equipment -PS: Power Setting			
EEE	Electrical connection M12: M12 connector			
FFF	-EX: Explosion protection			
	Note			
0	A list with all available device types can be found on the Leuze website at www.leuze.com.			

Notes

Observe intended use!
*> This product is not a safety sensor and is not intended as personnel protection. *> The product may only be put into operation by competent persons. *> Only use the product in accordance with its intended use.

For UL application

s:

🗞 For UL applications, use is only permitted in Class 2 circuits in accordance with the NEC (National Electric Code).

These proximity switches shall be used with UL Listed Cable assemblies rated 30V, 0.5A min, in the field installation, or equivalent (categories: CYJV/ CYJV7 or PVVA/PVVA7)

Accessories

Connection technology - Connection cables

	Part no.	Designation	Article	Description
W D	50132079	KD U-M12-5A-V1- 050	Connection cable	Connection 1: Connector, M12, Axial, Female, A-coded, 5 -pin Connector, LED: No Connection 2: Open end Shielded: No Cable length: 5.000 mm Sheathing material: PVC
Ŵ	50135074	KS ET-M12-4A-P7- 050	Connection cable	Suitable for interface: Ethernet Connection 1: Connector, M12, Axial, Male, D-coded, 4 -pin Connector, LED: No Connection 2: Open end Shielded: Yes Cable length: 5.000 mm Sheathing material: PUR

Accessories

Leuze

Connection technology - Interconnection cables

	Part no.	Designation	Article	Description
	50135081	KSS ET-M12-4A- RJ45-A-P7-050	Interconnection cable	Suitable for interface: Ethernet Connection 1: Connector, M12, Axial, Male, D-coded, 4 -pin Connection 2: RJ45 Shielded: Yes Cable length: 5,000 mm Sheathing material: PUR

Connection technology - Y distribution cables

	Part no.	Designation	Article	Description
	50118183	K-Y1 M12A-5m- M12A-S-PUR	Interconnection cable	Connection 1: Connector, M12, Axial, Female, A-coded, 5 -pin Connection 2: Connector, M12, Axial, Male, A-coded, 5 -pin Connection 3: Connector, M12, Axial, Female, A-coded, 8 -pin Shielded: Yes Cable length fork 1: 5,000 mm Cable length fork 2: 150 mm Sheathing material: PUR

Mounting technology - Mounting brackets

 Part no.	Designation	Article	Description
 50142900	BT 700M.5-2SET	Mounting device set	Design of mounting device: Bracket mounting Fastening, at system: Through-hole mounting, T slotted hole Mounting bracket, at device: Screw type, Sliding block Type of mounting device: Rigid Material: Steel

Configuration devices

	Part no.	Designation	Article	Description
165	50121098	SET MD12-US2-IL1.1 + Zub.	Diagnostics set	Interface: USB Connections: 2 Piece(s) Degree of protection: IP 20

Services

	Part no.	Designation	Article	Description
с. С	S981001	CS10-S-110	Start-up support	Details: Performed at location of customer's choosing, duration: max. 10 hours. Conditions: Devices and connection cables are already mounted, price not including travel costs and, if applicable, accommodation expenses.
	S981005	CS10-T-110	Product training	Details: Location and content to be agreed upon, duration: max. 10 hours. Conditions: Price not including travel costs and, if applicable, accommodation expenses.

Accessories





♦ A list with all available accessories can be found on the Leuze website in the Download tab of the article detailed page.